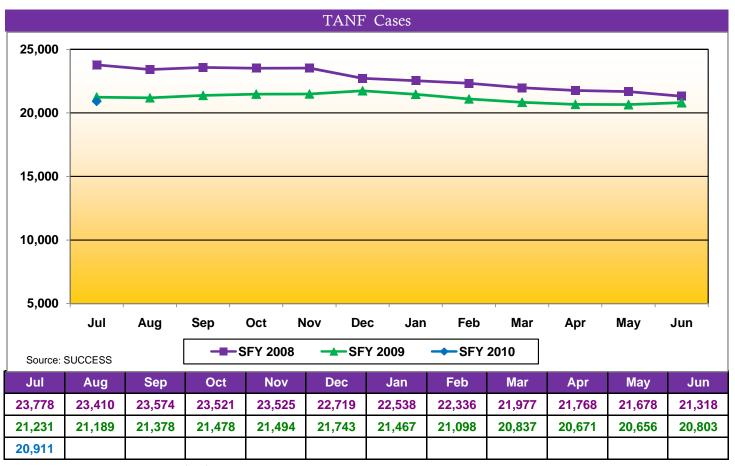
Family Independence



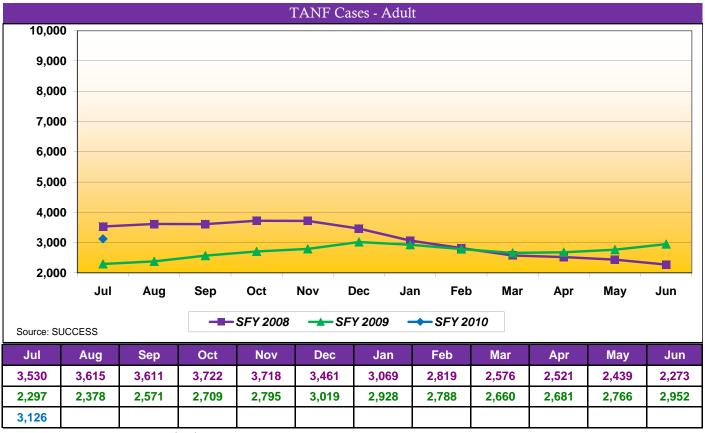
Outcome Measures and Results *July 2009*

Definitions and Data Sources	Pages
TANF Cases (Total/Adult/Child Only) Includes all cases active at some time during the month Source: SUCCESS	1 - 2
Food Stamp Cases Includes all cases active at some time during the month Source: SUCCESS	3
Medicaid Cases Includes case active at the end of the month Source: SUCCESS	3
TANF Work Participation Rate Of all the families with a Temporary Assistance to Needy Families (TANF) work requirement, the percentage of families that met the work requirement. State Target: greater than or equal to 70 %	4
Food Stamp Participation Rate The ratio of number of food stamp persons over the estimated persons at or below 125% of the poverty level. State Target: greater than or equal to 59.65% Source: SUCCESS, US Census Bureau	4
Medicaid (ABD) Standard of Promptness Of all the Aged, Blind, Disabled Medicaid applications for benefits, the percentage that was completed within the mandated Standard of Promptness (SOP). State Target: greater than or equal to 96.0% Source: SUCCESS	5
Medicaid (Family) Standard of Promptness Of all the Family Medicaid applications for benefits, the percentage that was completed within the mandated Standard of Promptness (SOP). State Target: greater than or equal to 96.0% Source: SUCCESS	5
Food Stamp Unexpedited (Regular) Standard of Promptness Of all the Unexpedited applications for benefits, the percentage that was completed within the mandated Standard of Promptness (SOP). State Target: greater than or equal to 97.0%	6
Food Stamp Expedited Standard of Promptness Of all the Expedited applications for benefits, the percentage that was completed within the mandated Standard	6

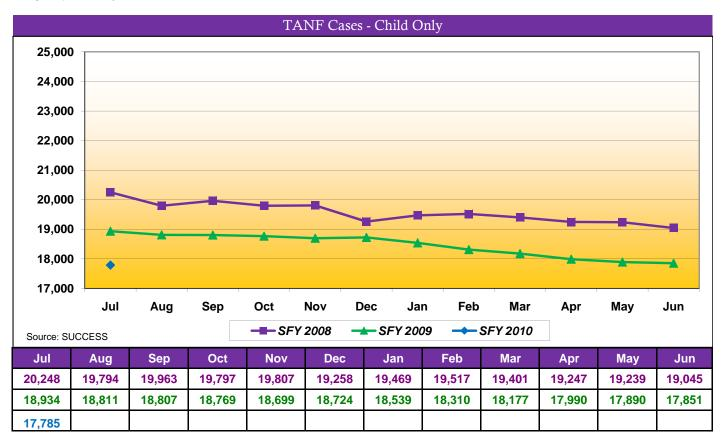


Note: Due to the Deficit Reduction Act (DRA) that reauthorized TANF, the caseload and work participation rates have been revised beginning October 2007. These changes impact the way in which adults are selected and the calculation of hours in some of the work activities.

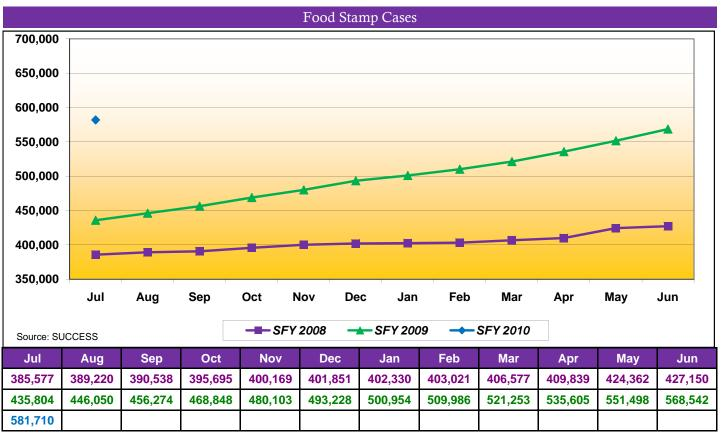
1

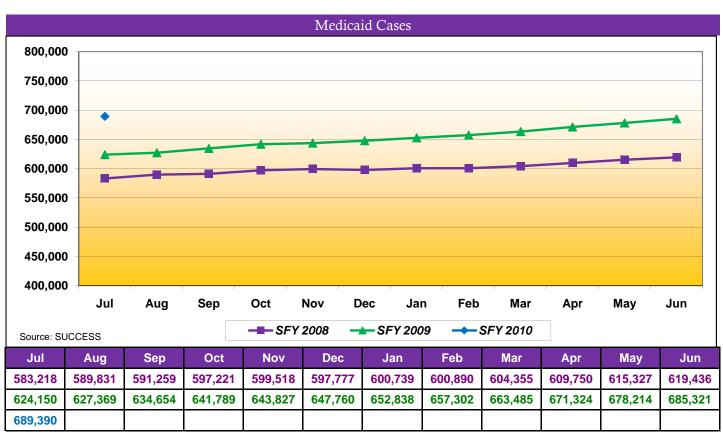


Note: Due to the Deficit Reduction Act (DRA) that reauthorized TANF, the caseload and work participation rates have been revised beginning October 2007. These changes impact the way in which adults are selected and the calculation of hours in some of the work activities.



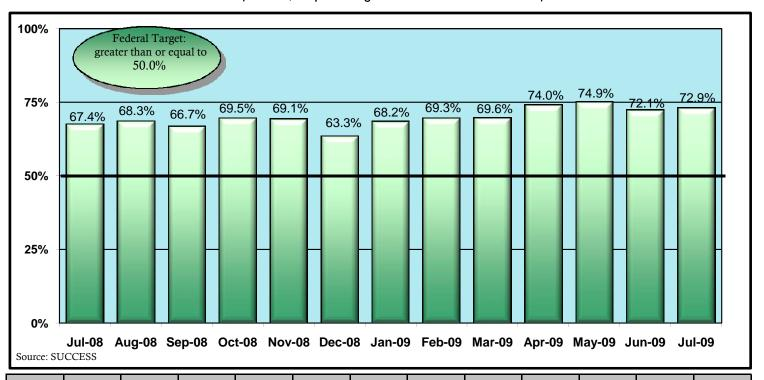
2





TANF Work Participation Rate

Def: Of all the families with a TANF work requirement, the percentage of families that met the work requirement.

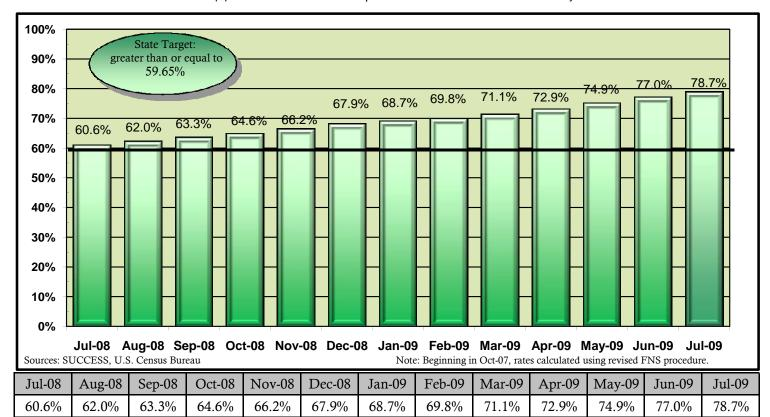


Jul-09 Jul-08 Aug-08 Sep-08 Oct-08 Nov-08 Dec-08 Jan-09 Feb-09 Mar-09 Apr-09 May-09 Jun-09 67.4% 68.3% 66.7% 69.5% 69.1% 63.3% 68.2% 69.3% 69.6% 74.0% 74.9% 72.1% 72.9%

Note: Due to the Deficit Reduction Act (DRA) that reauthorized TANF, the caseload and work participation rates have been revised beginning October 2007. These changes impact the way in which adults are selected and the calculation of hours in some of the work activities.

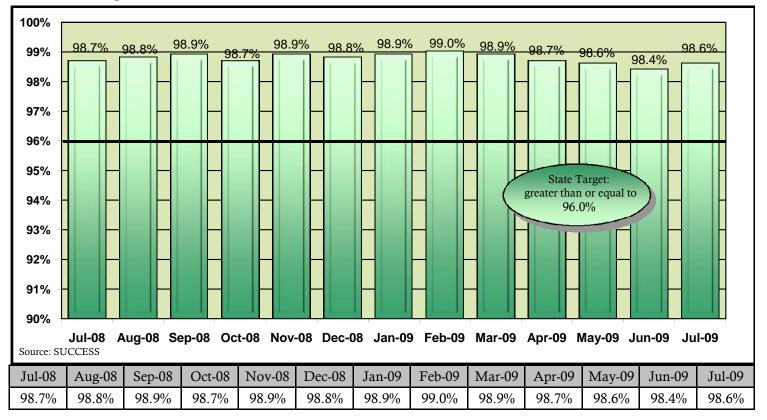
Food Stamp Participation Rate

Def: The ratio of number of food stamp persons over the estimated persons at or below 125% of the Poverty level



Medicaid (ABD) SOP

Def: Of all the Aged, Blind, Disabled Medicaid applications for benefits, the percentage that was completed within the mandated Standard of Promptness (SOP).



Medicaid (Family) SOP

Def: Of all the Family Medicaid applications for benefits, the percentage that was completed within the mandated Standard of Promptness (SOP).

