# **Family Independence**

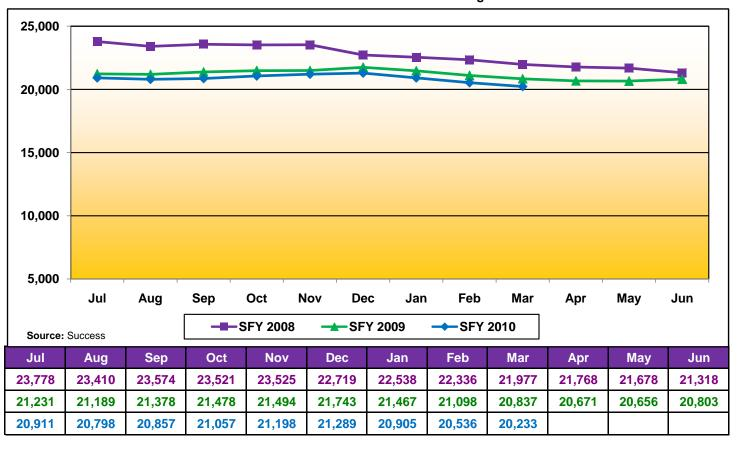


Outcome Measures and Results *March 2010* 

Definitions and Data Sources	Pages
TANF Cases (Total/Adult/Child Only) Includes all cases active at some time during the month Source: Success	1 - 2
Food Stamp Cases Includes all cases active at some time during the month Source: SUCCESS DMD6929I	3
Medicaid Cases Includes case active at the end of the month Source: SUCCESS DMF80311	3
TANF Work Participation Rate  Of all the families with a Temporary Assistance to Needy Families (TANF) work requirement, the percentage of families that met the work requirement. State Target: greater than or equal to 70%	4
Food Stamp Participation Rate  The ratio of number of food stamp persons over the estimated persons at or below 125% of the poverty level. State Target: greater than or equal to 59.65%  Source: SUCCESS DMD6929I, US Census Bureau	4
Medicaid (ABD) Standard of Promptness  Of all the Aged, Blind, Disabled Medicaid applications for benefits, the percentage that was completed within the mandated Standard of Promptness (SOP). State Target: greater than or equal to 96.0%  Source: SUCCESS DMF80011, DMF80071, DMF80311, DMF80321, DMF80611	5
Medicaid (Family) Standard of Promptness  Of all the Family Medicaid applications for benefits, the percentage that was completed within the mandated Standard of Promptness (SOP). State Target: greater than or equal to 96.0%  Source: SUCCESS DMF8001I, DMF8007I, DMF8031I, DMF8032I, DMF8061I	5

## TANF Cases

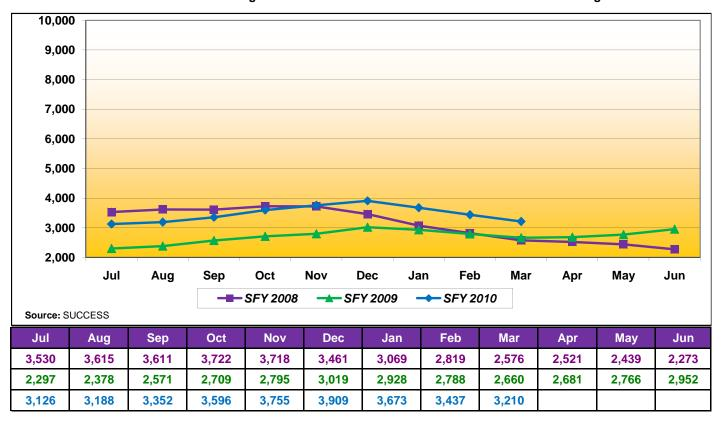
# Def: Includes all cases active at some time during the month



1

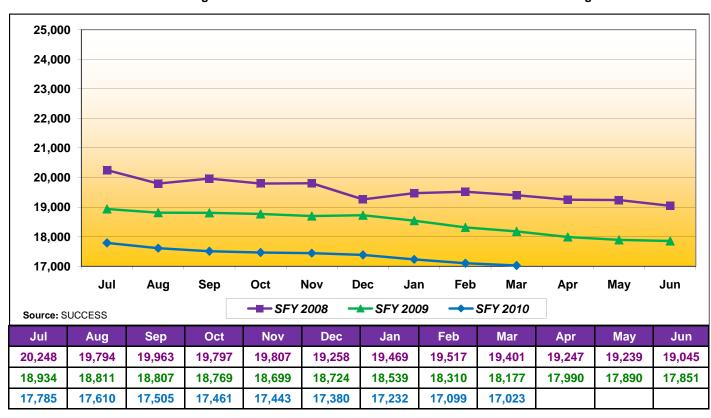
## TANF Cases - Adult

Def: Adult is defined as a work eligible individual. Includes all cases active at some time during the month.



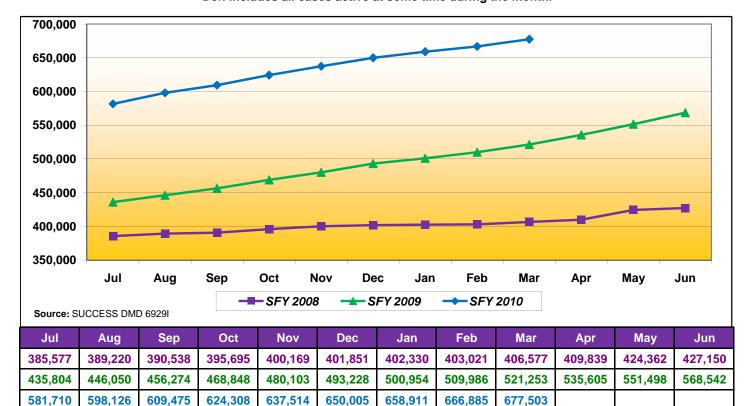
## TANF Cases - Child Only

Def: There is no work eligible adult in the case. Includes all cases active at some time during the month.

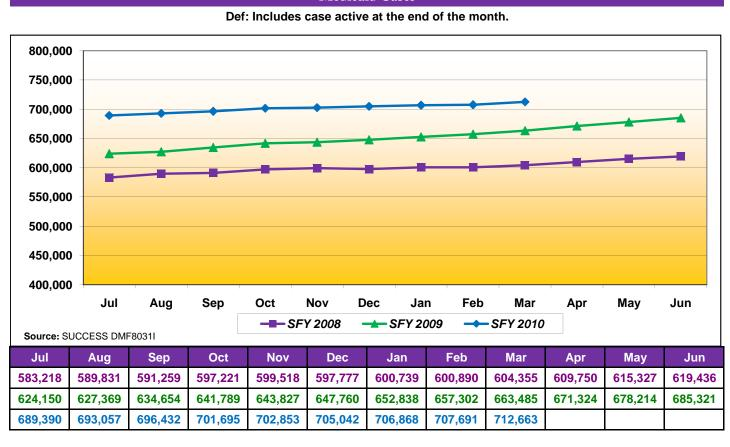


## Food Stamp Cases

Def: Includes all cases active at some time during the month.

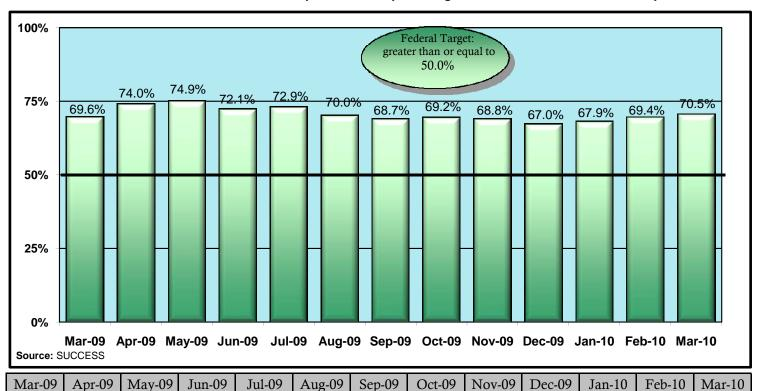


#### Medicaid Cases



## TANF Work Participation Rate

Def: Of all the families with a TANF work requirement, the percentage of families that met the work requirement.



Note: State Target is greater than or equal to 70%.

74.9%

72.1%

72.9%

70.0%

74.0%

69.6%

#### Food Stamp Participation Rate

68.7%

69.2%

68.8%

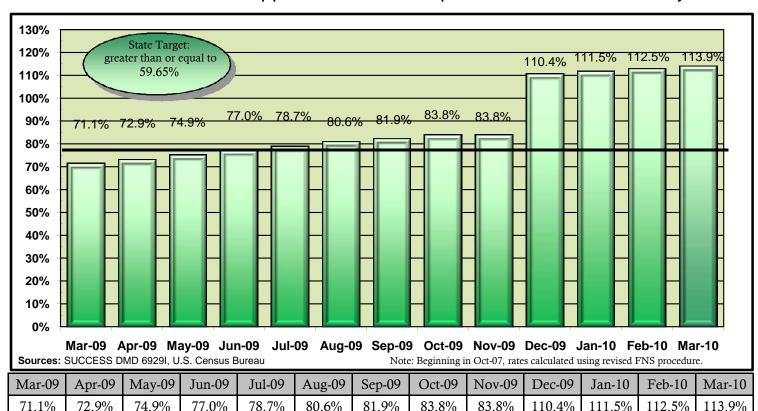
67.0%

67.9%

69.4%

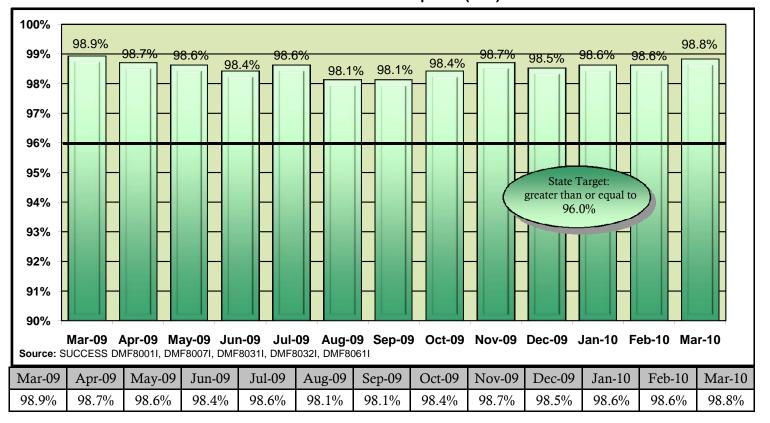
70.5%

Def: The ratio of number of food stamp persons over the estimated persons at or below 125% of the Poverty level.



#### Medicaid (ABD) SOP

Def: Of all the Aged, Blind, Disabled Medicaid applications for benefits, the percentage that was completed within the mandated Standard of Promptness (SOP).



## Medicaid (Family) SOP

Def: Of all the Family Medicaid applications for benefits, the percentage that was completed within the mandated Standard of Promptness (SOP).

