

# Georgia Division of Family & Children Services

Bobby D. Cagle, Director

# Office of Family Independence Outcome Measures & Results Report November 2016

(Reflects data as of October 31, 2016)

# **Definitions and Data Sources**

#### **Outcome I: Number of Children Served**

Number of children receiving subsidized childcare in the reporting month.

Sources: MAXSTAR – Active Caseload Report I, Federal ACF-801 Data Submission Summary Data Assessment Report

#### **Outcome II: Total Number of Childcare Applications Received**

Total number of Compass Referrals and Non-Compass Referrals applications received in the reporting month

Sources: MAXSTAR – Active Caseload Report – Compass Referrals, MAXSTAR – Active Caseload Report – Non-Compass Referrals

**Note:** Common Point of Access to Social Services (COMPASS) is online application where an individual can apply for public assistance benefits in Georgia. Non-COMPASS is an individual can apply for public assistance benefits at a local Georgia Division of Family and Children Services (DFCS) office.

#### **Outcome III: Total Number of TANF Recipients**

Total number of adult and child-only cases active at some time during month.

Source: SUCCESS FINAL TANF

#### Outcome IV: TANF Cases - Adult

Adult is defined as a work eligible individual. All cases active at some time during the month.

Source: SUCCESS FINAL TANF

#### **Outcome V: TANF Cases - Child-Only**

There is no work eligible adult in the case. All cases active at some time during the month.

Source: SUCCESS FINAL TANF

#### **Outcome VI: Food Stamp Cases**

Number of food stamp cases at or below 125% of poverty level. All cases active at some time during the month.

Source: SUCCESS DMD69291 Food Stamp Participation Report

# **Definitions and Data Sources**

#### **Outcome VII: Medicaid Cases**

Total number of Family Medicaid and Aged Blind Disabled (ABD) Medicaid cases active at the end of the month.

Source: SUCCESS DMF80311 AU Load Activity Report

#### **Outcome VIII: TANF Work Participation Rate**

Of all the families with a Temporary Assistance to Needy Families (TANF) work requirement, the percentage of families that met work requirement. **Federal Target: greater than or equal to 50%** 

Source: SUCCES FINAL TANF

#### **Outcome IX: Food Stamp Participation Rate**

The ratio of food stamp participants over the estimated participants at or below 125% of the poverty level.

State Target: 59.65%

Source: SUCCESS DMD69291 Food Stamp Participation Report and U.S. Census Bureau 2012 American Community Survey 5-year Estimates Data

#### **Outcome X: Medicaid (ABD) Standard of Promptness**

Of all the Aged, Blind, Disabled Medicaid applications for benefits, the percentage that was completed within the mandated Standard of Promptness (SOP). The percentage is calculated by 1 - (NETOSOP/(Total Applications Received + Pending End of Month)) **State Target: greater than or equal to 96.0%** 

**Source:** SUCCESS DMF8001I Application Activity Report, DMF8007I Review Activity Report, DMF8031I AU Load Activity Report, DMF8032I Case Maintenance Report, DMF8061I Monthly Application SOP Report

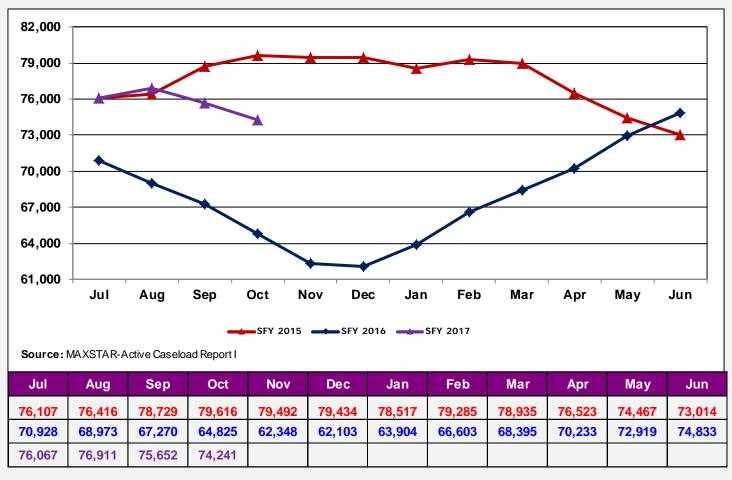
#### **Outcome XI: Medicaid (Family) Standard of Promptness**

Of all the Family Medicaid applications for benefits, the percentage that was completed within the mandated Standard of Promptness (SOP). The percentage is calculated by 1 - (NETOSOP/(Total Applications Received + Pending End of Month))State Target: greater than or equal to 96.0%

**Source:** SUCCESS DMF8001I Application Activity Report, DMF8007I Review Activity Report, DMF8031I AU Load Activity Report, DMF8032I Case Maintenance Report, DMF8061I Monthly Application SOP Report



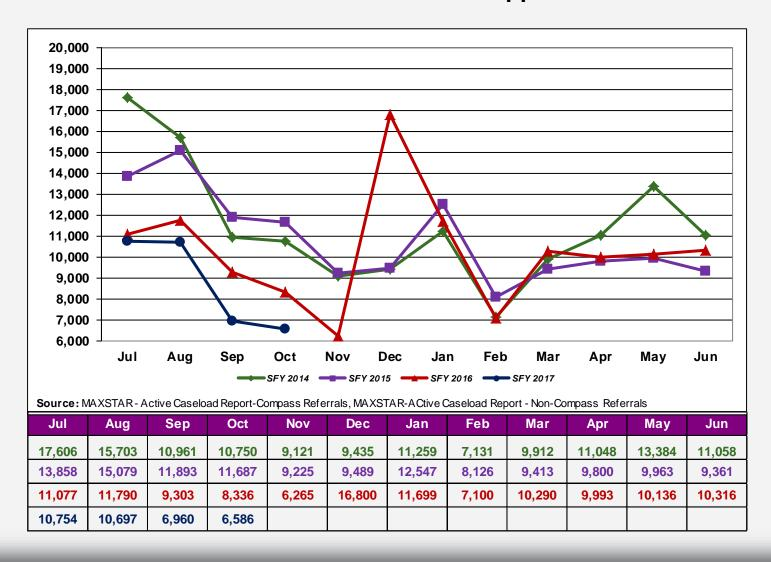
#### **Outcome I: Number of Children Served**



Note: Active Caseload Report I is the interim number based on children receiving subsidized childcare during the month.

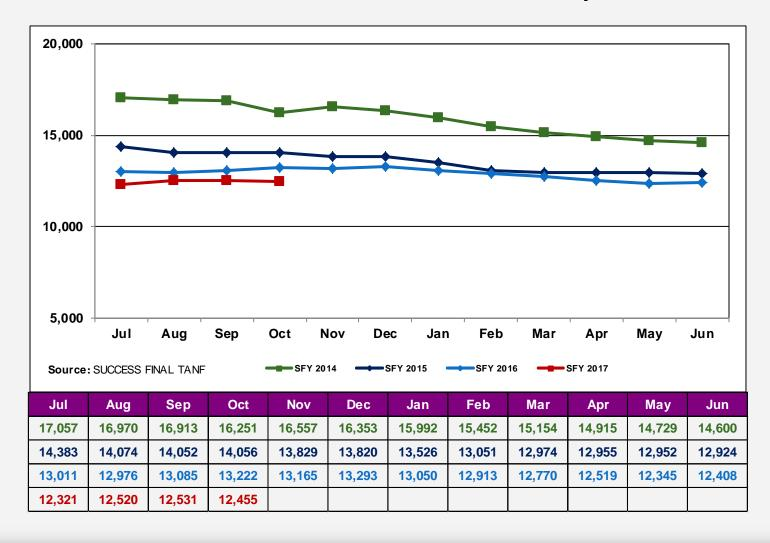


## **Outcome II: Total Number of Childcare Applications Received**

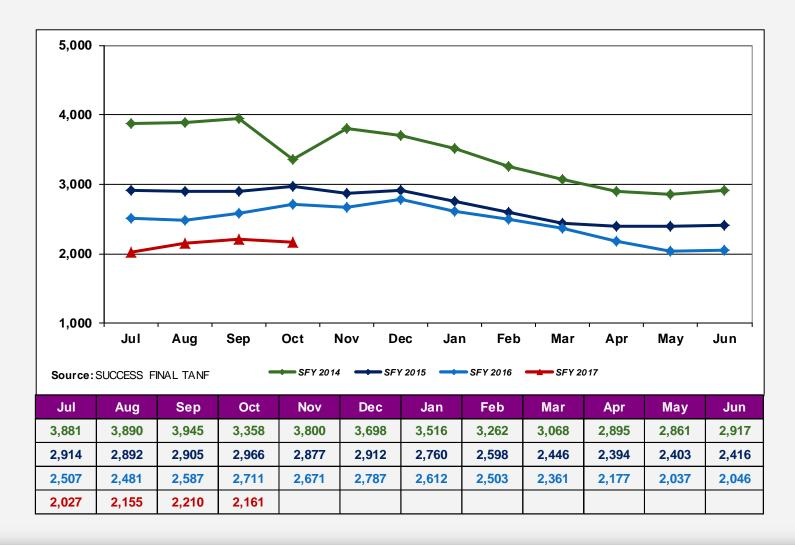




# **Outcome III: Total Number of TANF Recipients**

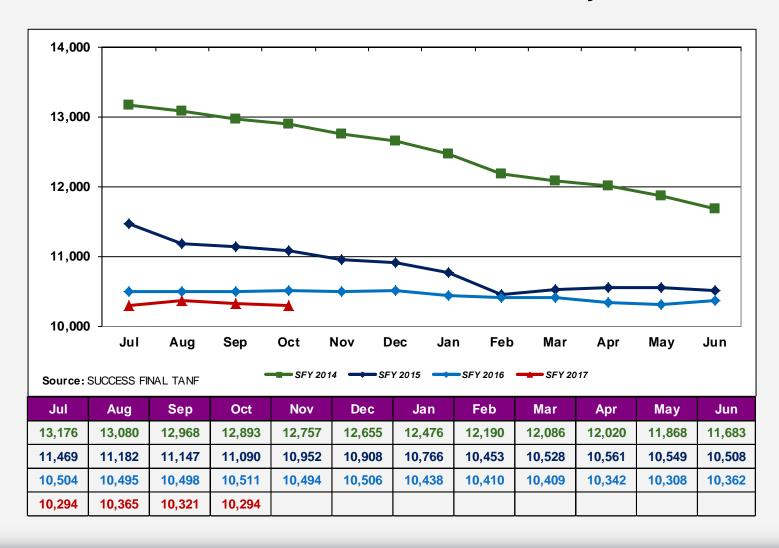


#### Outcome IV: TANF Cases – Adult

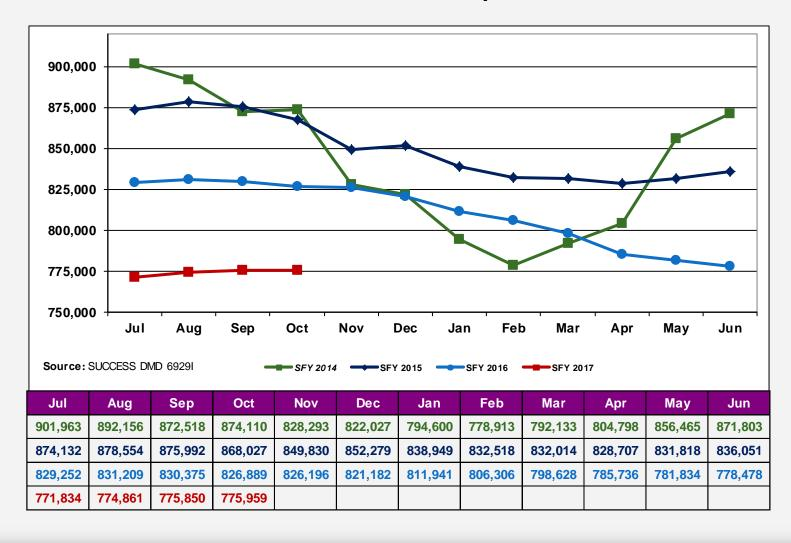




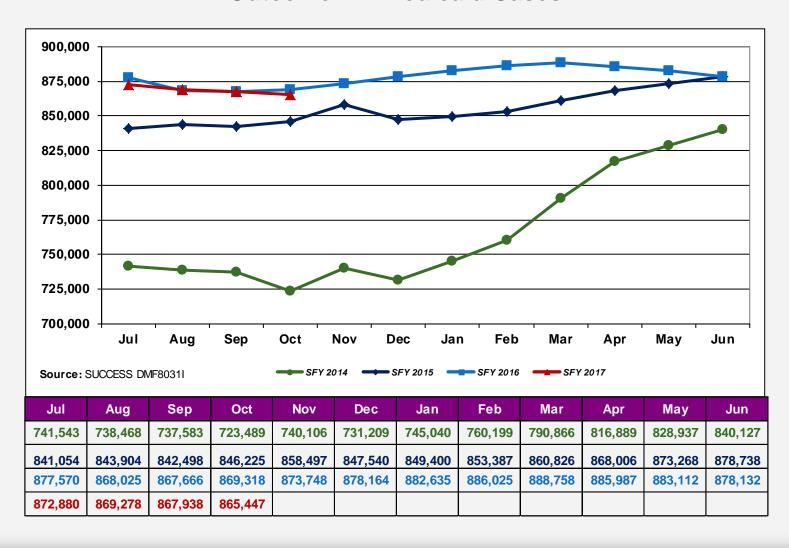
# **Outcome V: TANF Cases – Child-Only**



# **Outcome VI: Food Stamp Cases**

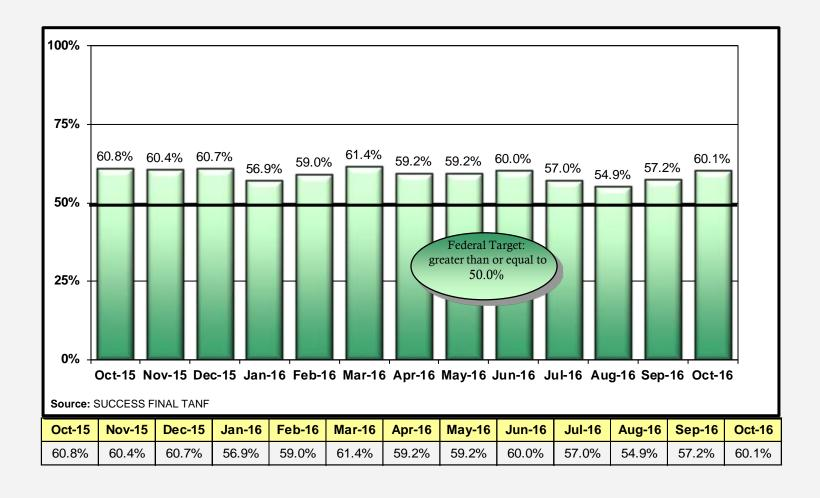


#### **Outcome VII: Medicaid Cases**

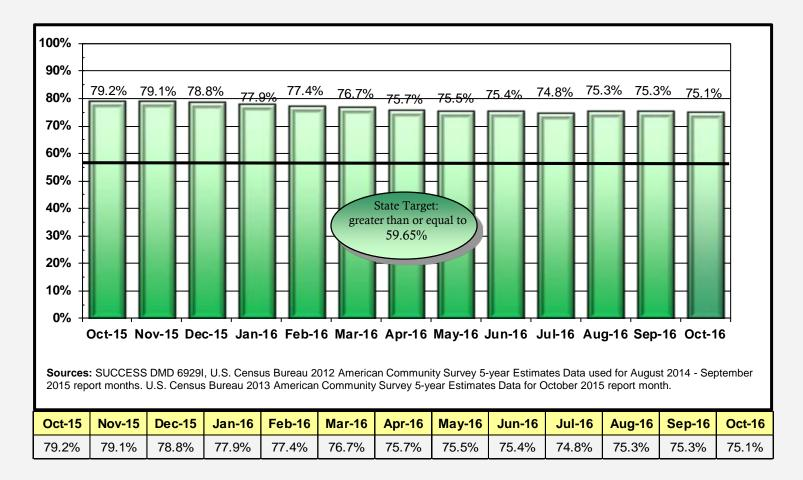




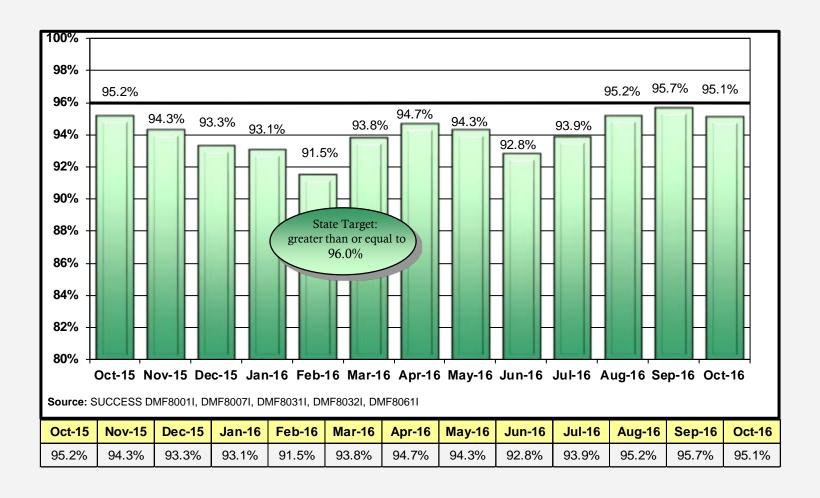
# **Outcome VIII: TANF Work Participation Rate**



## **Outcome IX: Food Stamp Participation Rate**



# **Outcome X: Medicaid (ABD) Standard of Promptness**





# **Outcome XI: Medicaid (Family) Standard of Promptness**

