

Family Independence

Outcome Measures & Results

November 2010





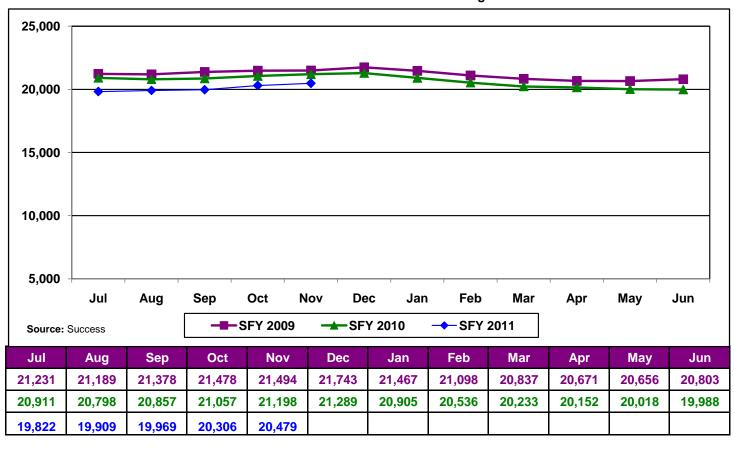




Definitions and Data Sources	Pages
TANF Cases (Total/Adult/Child Only) Includes all cases active at some time during the month Source: Success	1 - 2
Food Stamp Cases Includes all cases active at some time during the month Source: SUCCESS DMD6929I	3
Medicaid Cases Includes case active at the end of the month Source: SUCCESS DMF80311	3
TANF Work Participation Rate Of all the families with a Temporary Assistance to Needy Families (TANF) work requirement, the percentage of families that met the work requirement. State Target: greater than or equal to 70%	4
Food Stamp Participation Rate The ratio of number of food stamp persons over the estimated persons at or below 125% of the poverty level. State Target: greater than or equal to 59.65% Source: SUCCESS DMD6929I, US Census Bureau	4
Medicaid (ABD) Standard of Promptness Of all the Aged, Blind, Disabled Medicaid applications for benefits, the percentage that was completed within the mandated Standard of Promptness (SOP). State Target: greater than or equal to 96.0% Source: SUCCESS DMF8001I, DMF8007I, DMF8031I, DMF8032I, DMF8061I	5
Medicaid (Family) Standard of Promptness Of all the Family Medicaid applications for benefits, the percentage that was completed within the mandated Standard of Promptness (SOP). State Target: greater than or equal to 96.0% Source: SUCCESS DMF8001I, DMF8007I, DMF8031I, DMF8032I, DMF8061I	5

TANF Cases

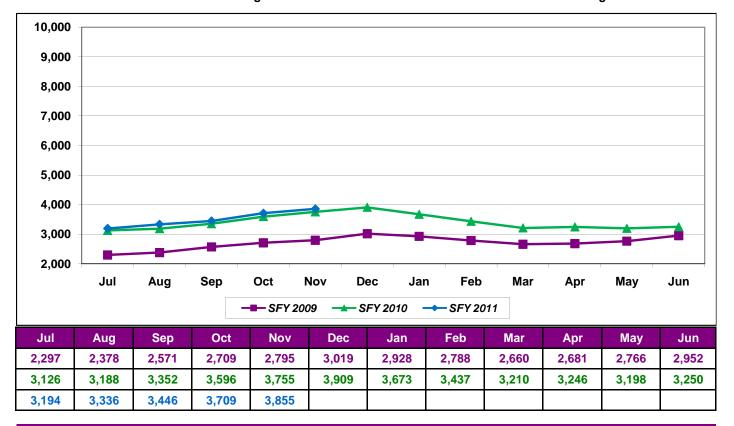
Def: Includes all cases active at some time during the month



1

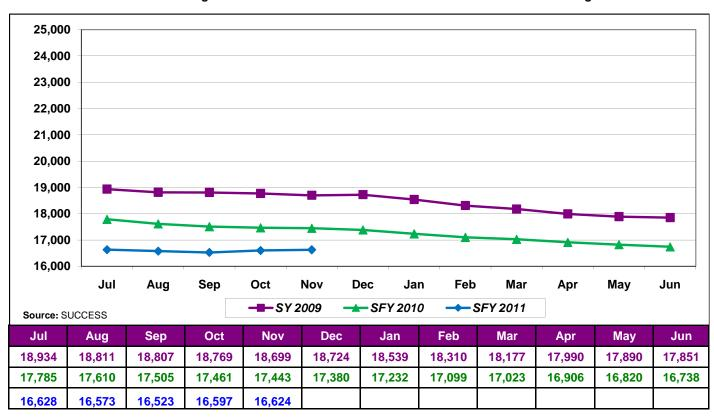
TANF Cases - Adult

Def: Adult is defined as a work eligible individual. Includes all cases active at some time during the month.



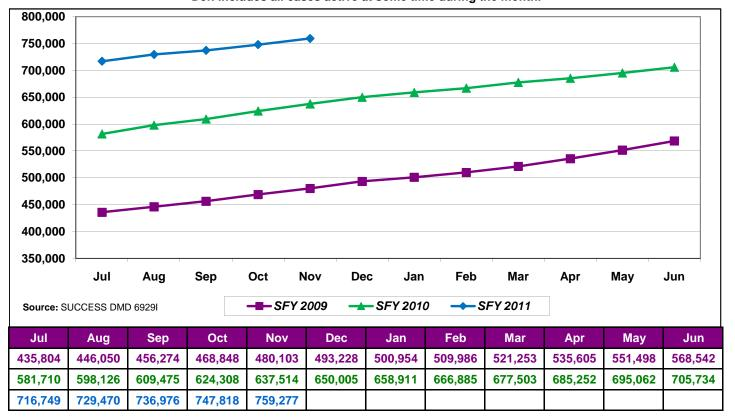
TANF Cases - Child Only

Def: There is no work eligible adult in the case. Includes all cases active at some time during the month.



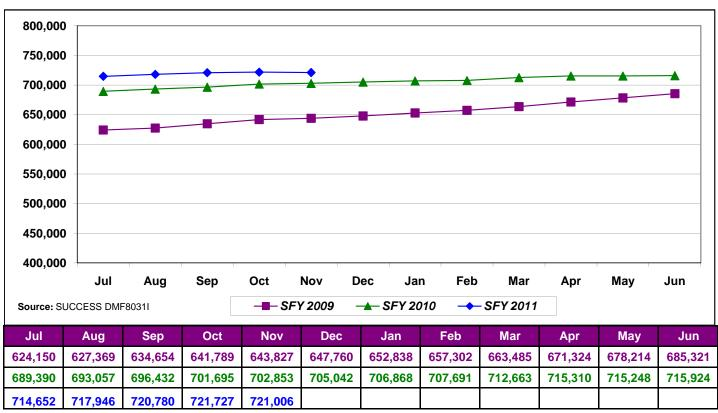
Food Stamp Cases

Def: Includes all cases active at some time during the month.



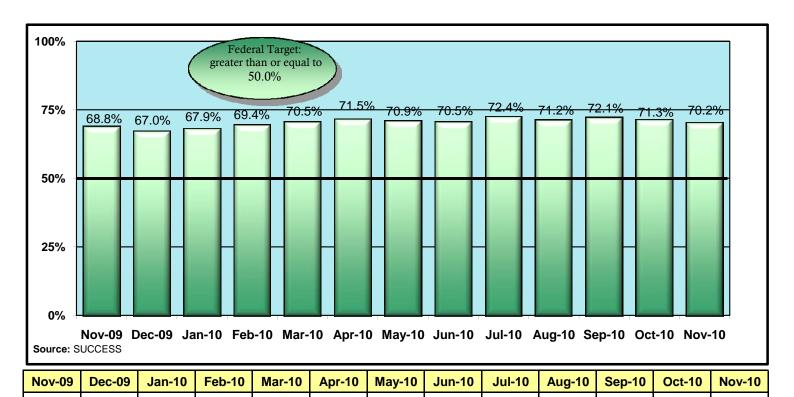
Medicaid Cases

Def: Includes case active at the end of the month.



TANF Work Participation Rate

Def: Of all the families with a TANF work requirement, the percentage of families that met the work requirement.



Note: State Target is greater than or equal to 70%.

67.9%

69.4%

70.5%

71.5%

67.0%

68.8%

Food Stamp Participation Rate

70.9%

70.5%

72.4%

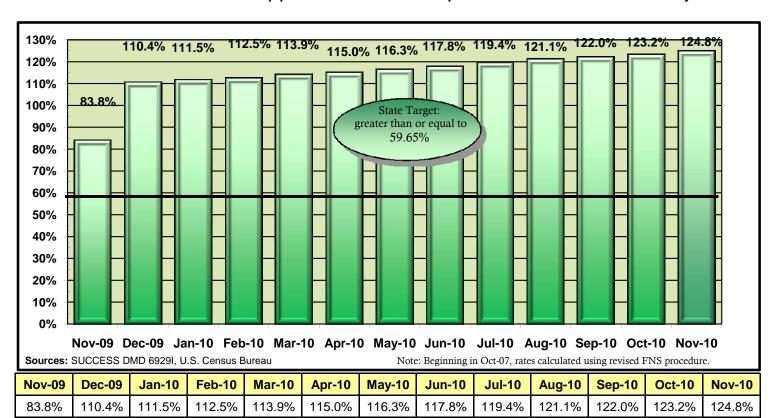
71.2%

72.1%

71.3%

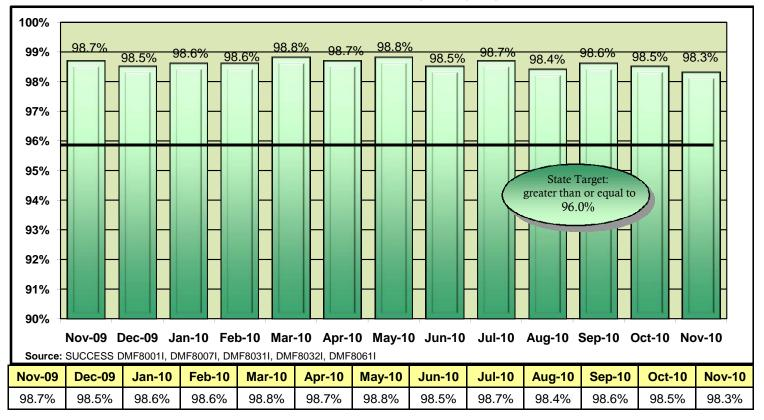
70.2%

Def: The ratio of number of food stamp persons over the estimated persons at or below 125% of the Poverty level.



Medicaid (ABD) SOP

Def: Of all the Aged, Blind, Disabled Medicaid applications for benefits, the percentage that was completed within the mandated Standard of Promptness (SOP).



Medicaid (Family) SOP

Def: Of all the Family Medicaid applications for benefits, the percentage that was completed within the mandated Standard of Promptness (SOP).

