

# Family Independence Outcome Measures & Results

# September 2010





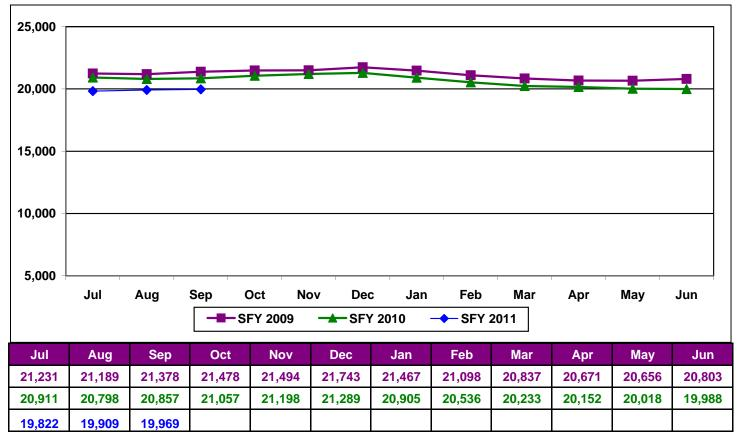




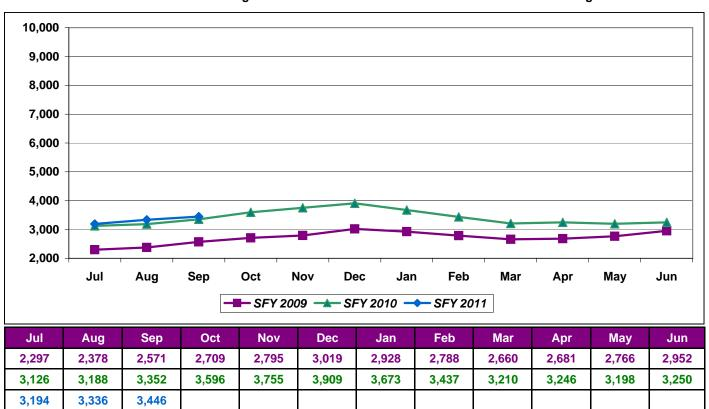
| Definitions and Data Sources  | Pages |
|---|-------|
| TANF Cases (Total/Adult/Child Only)   Includes all cases active at some time during the month   Source: Success   | 1 - 2 |
| Food Stamp Cases<br>Includes all cases active at some time during the month<br>Source: SUCCESS DMD69291   | 3     |
| Medicaid Cases<br>Includes case active at the end of the month<br>Source: SUCCESS DMF80311  | 3     |
| <b>TANF Work Participation Rate</b><br>Of all the families with a Temporary Assistance to Needy Families (TANF) work requirement, the percentage of families<br>that met the work requirement. <b>State Target: greater than or equal to 70%</b>  | 4     |
| Food Stamp Participation Rate<br>The ratio of number of food stamp persons over the estimated persons at or below 125% of the<br>poverty level. State Target: greater than or equal to 59.65%<br>Source: SUCCESS DMD6929I, US Census Bureau   | 4     |
| Medicaid (ABD) Standard of Promptness<br>Of all the Aged, Blind, Disabled Medicaid applications for benefits, the percentage that was completed within the mandated<br>Standard of Promptness (SOP). State Target: greater than or equal to 96.0%<br>Source: SUCCESS DMF80011, DMF80071, DMF80311, DMF80321, DMF80611 | 5     |
| Medicaid (Family) Standard of Promptness<br>Of all the Family Medicaid applications for benefits, the percentage that was completed within the mandated Standard<br>of Promptness (SOP). State Target: greater than or equal to 96.0%<br>Source: SUCCESS DMF8001I, DMF8007I, DMF8031I, DMF8032I, DMF8061I             | 5     |

TANF Cases

Def: Includes all cases active at some time during the month



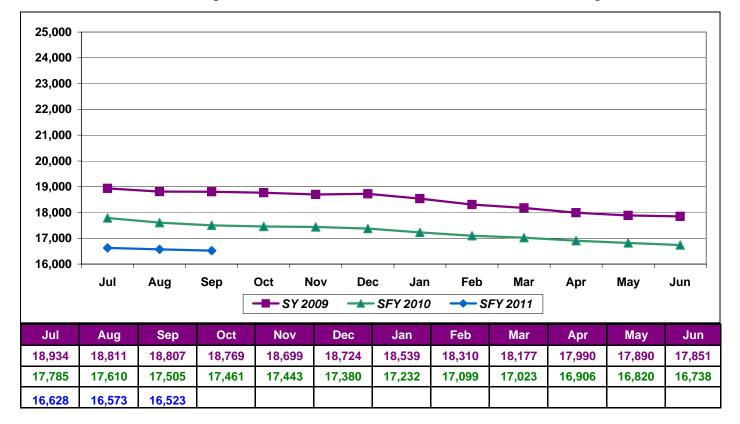
#### **TANF Cases - Adult**



#### Def: Adult is defined as a work eligible individual. Includes all cases active at some time during the month.

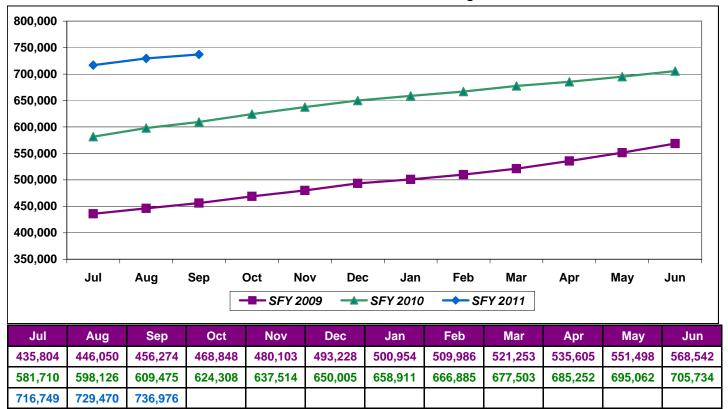
#### **TANF Cases - Child Only**

Def: There is no work eligible adult in the case. Includes all cases active at some time during the month.



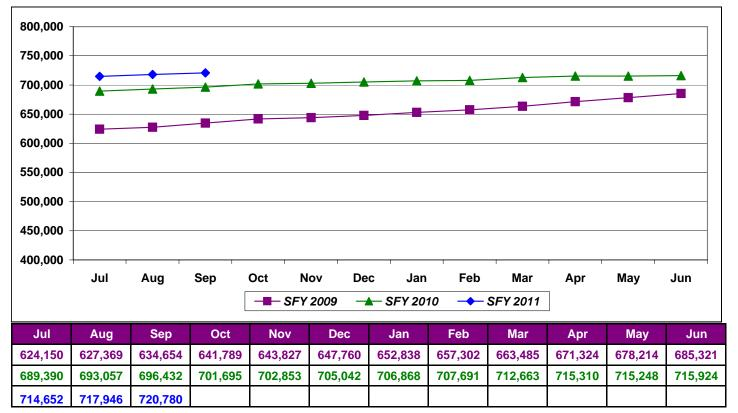
#### **Food Stamp Cases**

Def: Includes all cases active at some time during the month.



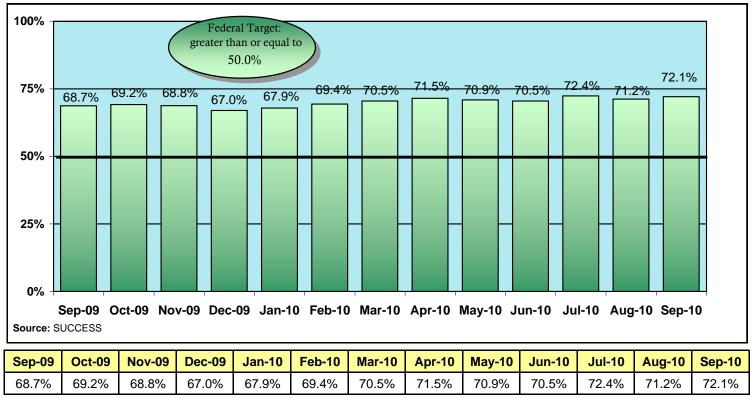
#### **Medicaid Cases**

Def: Includes case active at the end of the month.



## **TANF Work Participation Rate**

Def: Of all the families with a TANF work requirement, the percentage of families that met the work requirement.



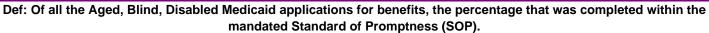
Note: State Target is greater than or equal to 70%.

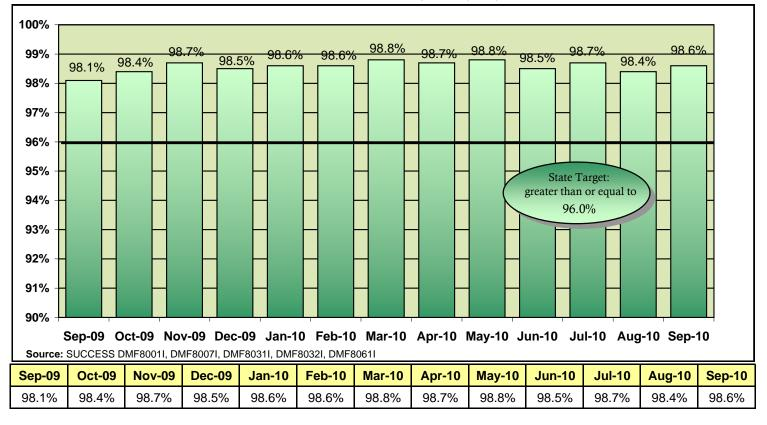
## Food Stamp Participation Rate

Def: The ratio of number of food stamp persons over the estimated persons at or below 125% of the Poverty level.

| 130% -                                    |   |        |        |          |        |        |        |        |            |        |        |        |
|---|---|--------|--------|----------|--------|--------|--------|--------|------------|--------|--------|--------|
|   | 110.4% 111.5% 112.5% 113.9% 115.0% 116.3% 117.8% 119.4% 121.1% 122.0%   |        |        |          |        |        |        |        |            |        |        |        |
| 120%<br>110%<br>100%<br>90%<br>80%<br>70% | 81.9% 83.8% 83.8% State Target:<br>greater than or equal to<br>59.65%   |        |        |          |        |        |        |        |            |        |        |        |
| 60% +<br>50% +<br>40% +<br>30% +          |   |        |        |          |        |        |        |        |            |        |        |        |
| 20% +<br>10% +<br>0% +                    |   |        |        | 00 lan 1 |        | Mar 10 |        |        | un 10 - lu |        |        |        |
|   | Sep-09 Oct-09 Nov-09 Dec-09 Jan-10 Feb-10 Mar-10 Apr-10 Jun-10 Jul-10 Aug-10 Sep-10   Sources: SUCCESS DMD 6929I. U.S. Census Bureau Note: Beginning in Oct-07, rates calculated using revised FNS procedure. |        |        |          |        |        |        |        |            |        |        |        |
| Sep-09                                    | Oct-09  | Nov-09 | Dec-09 | Jan-10   | Feb-10 | Mar-10 | Apr-10 | May-10 | Jun-10     | Jul-10 | Aug-10 | Sep-10 |
| 81.9%                                     | 83.8%   | 83.8%  | 110.4% | 111.5%   | 112.5% | 113.9% | 115.0% | 116.3% | 117.8%     | 119.4% | 121.1% | 122.0% |

# Medicaid (ABD) SOP





# Medicaid (Family) SOP

