

Georgia Division of Family & Children Services

Bobby Cagle, Director

Monthly Measures and Results for September 2015*

*(Reflects Safety Outcomes as of July 31, 2015 And Permanency Outcomes as of August 31, 2015) With Appendices Part I: Definitions And Data Sources contained in Report

Part II: Safety Outcomes

Part III: Permanency/Well-being Outcomes

Part IV: Appendices

A. Disposition of Investigations by Percentage

B. Regional Charts of Outcome V (Children in the Legal Custody of DFCS Under the Age of 18)

SAFETY: Children are first and foremost, protected from abuse and neglect.

Outcome I: Child Protective Services Cases

Count of unique CPS Investigations and Family Preservation (Ongoing) stages open at any point during the month. Includes all cases active at some time during the month. Outcome is calculated 45 days prior to the date of report.

Outcome 1A: Family Support Cases Only: Count of unique Family Support stages open at any point during the month.

Outcome IB: Investigation Cases Only: Count of unique Investigation stages open at any point during the month.

Outcome IC: Family Preservation Cases Only: Count of unique Family Preservation stages open at any point during the month.

Sources: SHINES

Outcome II: Recurrence of Substantiated Child Maltreatment

Of all the children who were victims of substantiated maltreatment in the first 6 months of the year, the percentage that had substantiated maltreatment within the following 6 months. Outcome is calculated 45 days prior to the date of report. Each month is calculated as a rolling calendar year. *National Standard: less than or equal to 5.40%* Source: SHINES

Outcome III: Disposition of Child Abuse and Neglect Reports

Chart reflects the disposition of reports received in a particular month. Data includes count of Family Support, Substantiated Investigations, Unsubstantiated Investigations and Screen-outs. Outcome is calculated 45 days prior to the date of report.

Source: SHINES

Outcome IV: Subsequent Case-type of Investigations by Disposition

Chart reflects the disposition of investigations received in a particular month by the subsequent case type. Data includes count of Family Preservation (Substantiated and Unsubstantiated Open), Foster Care (Substantiated and Unsubstantiated Open), Substantiated and Unsubstantiated Closed. Outcome is calculated 45 days prior to the date of report.

Source: SHINES



PERMANENCY: Children have permanency and stability in their living situations.

Outcome V: Number of Child Placement Services Cases

Count of unique children who were involved in an open Foster Care or Adoption stage during the month. In placement services each child who is the principal (PC) is considered a case.

Source: SHINES

Outcome VI: Children in the Legal Custody of DFCS Under the Age of 18

Count of unique children who were in the legal custody of DFCS (17 years of age and under) at some point during the month, and those 18 years of age and older (Extended Youth Services). Excludes Aftercare, ICPC, Placement services to parents, and Boarding County.

Source: SHINES

Outcome VI - A: Children in the Legal Custody of DFCS Under the Age of 18 (Regional)

Count of unique children who were in the legal custody of DFCS (17 years of age and under) at some point during the month, and those 18 years of age and older (Extended Youth Services). Excludes Aftercare, ICPC, Placement services to parents, and Boarding County.

Source: SHINES

Outcome VII: Comparison of Foster Care Entries & Exits

Number of children who have entered foster care and number of children who have exited foster care during the month. Total children at end of month show the number of children on the last day of the month.

Source: SHINES

Outcome VIII: Foster Care Re-entries

Of all the children who entered foster care, the percentage that were discharged from a prior episode of foster care within 12 months of the current foster care placement. National Standard: less than or equal to 8.60%.

Source: SHINES

Outcome IX: Foster Care Length of Stay

Percentage of children by number of months in foster care during each month.

Source: SHINES



PERMANENCY cont'd: Children have permanency and stability in their living situations.

Outcome X: Length of Time to Achieve Reunification

Percentage of children who exited care during the month through reunification with their family that reunified in less than 12 months from the date of their removal. National Standard: greater than or equal to 76.20%

Source: SHINES

Outcome XI: Children Placed with Relatives

Of all children in DFCS custody, the percentage that are placed with a relative or a relative foster home.

State Target: greater than or equal to 30.00%

Source: SHINES

Outcome XII: Extended Youth Services

Number of children ages 18 – 21 who remained in the custody of DFCS beyond their birth month.

Source: SHINES

Outcome XIII: Adoptions Finalized

The number of children whose adoption was finalized within each month...

Source: SHINES

Outcome XIV: Stability Performance Coefficient (Number of Moves/Number of Days in Custody * 1000)

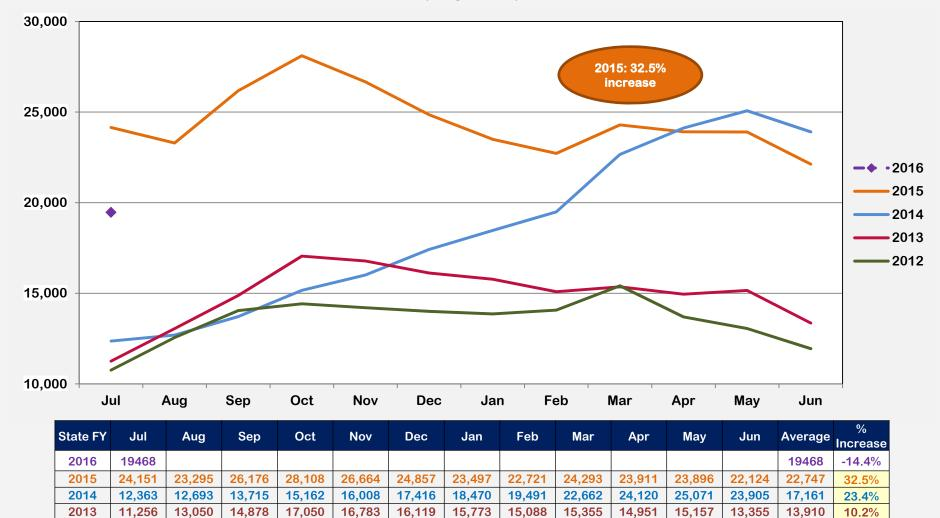
A calculated value based upon the ACF CFSR Round 3 which is part of Program Improvement. It is calculated from a rolling 12 month population of the entry cohort where the child remained in custody for over 8 days and was not 18 on the date of removal. The ACF Target is: 4.26 to avoid PIP. Georgia's Program Improvement Plan Target is: 5.51.

Source: SHINES

^{**}Note: Data may vary from month to month due to 13 month data trends being re-run over the time span for the various outcomes in this report.



Outcome I: Child Protective Services Cases (July 2015)



13,860

14,070

15,411

13,697

13,055

11,944

12,618

5.4%



2012

10,761

12,556

14,045

14,422

Division of Family & Children Services

14,002

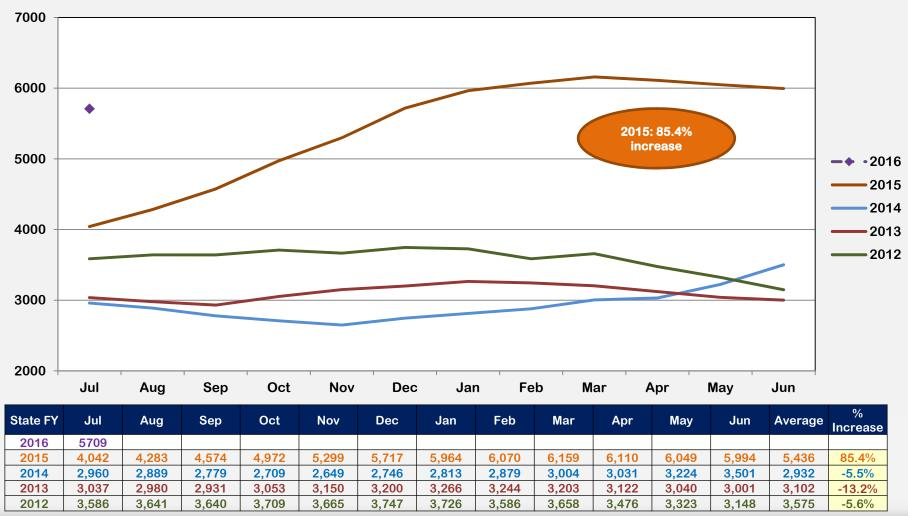
14,202

Outcome IA: Child Protective Services Cases Family Support Cases Only (July 2015)





Outcome IB: Child Protective Services Cases Family Preservation Cases Only (July 2015)





Outcome IC: Child Protective Services Cases Investigation Cases Only (July 2015)





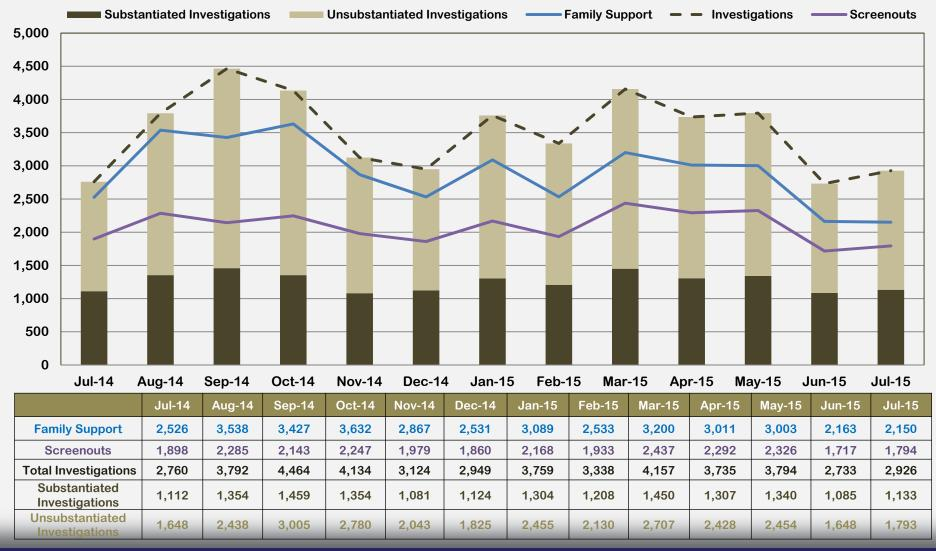
Outcome II: Recurrence of Substantiated Child Maltreatment (July 2014 – July 2015)



| Jul-14 | Aug-14 | Sep-14 | Oct-14 | Nov-14 | Dec-14 | Jan-15 | Feb-15 | Mar-15 | Apr-15 | May-15 | Jun-15 | Jul-15 |
|--------|--------|--------|--------|--------|--------|--------|--------|--------|--------|--------|--------|--------|
| 5.63% | 5.98% | 6.12% | 5.81% | 5.90% | 6.04% | 5.97% | 5.62% | 5.62% | 5.56% | 5.70% | 5.72% | 5.60% |

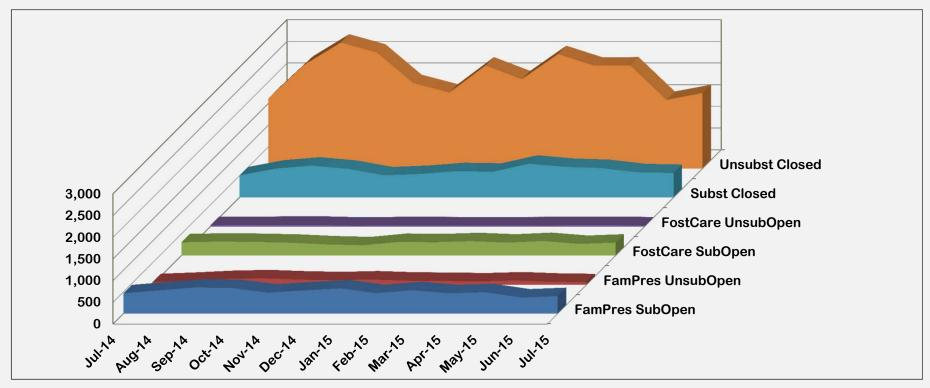


Outcome III: Disposition of Child Abuse and Neglect Reports (July 2014 - July 2015)





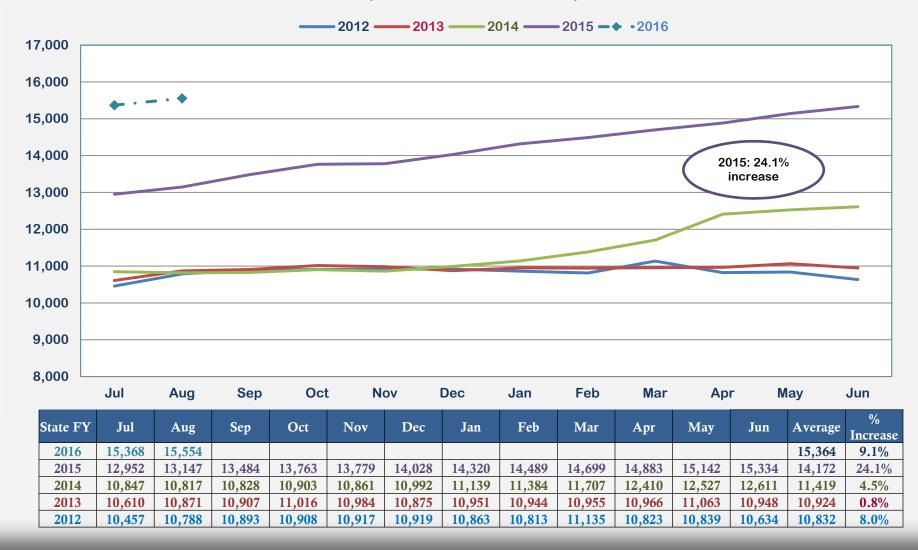
Outcome IV: Subsequent Case-Types of Investigations (July 2014 - July 2015)



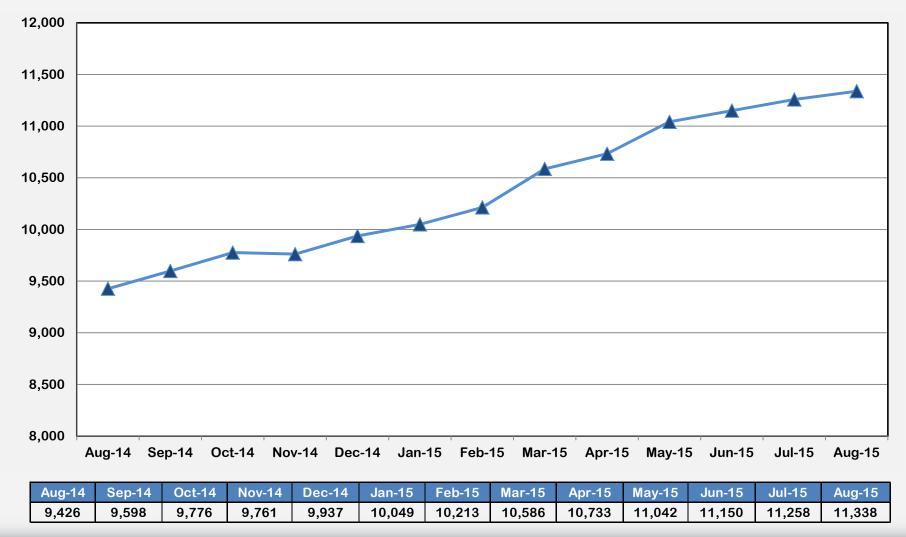
| | Jul-14 | Aug-14 | Sep-14 | Oct-14 | Nov-14 | Dec-14 | Jan-15 | Feb-15 | Mar-15 | Apr-15 | May-15 | Jun-15 | Jul-15 |
|--------------------|--------|--------|--------|--------|--------|--------|--------|--------|--------|--------|--------|--------|--------|
| FamPres SubOpen | 469 | 539 | 604 | 591 | 486 | 537 | 583 | 474 | 541 | 471 | 494 | 373 | 406 |
| FamPres UnsubOpen | 57 | 89 | 129 | 146 | 117 | 100 | 120 | 92 | 85 | 74 | 97 | 67 | 55 |
| FostCare SubOpen | 305 | 323 | 314 | 297 | 258 | 237 | 316 | 306 | 332 | 299 | 336 | 269 | 300 |
| FostCare UnsubOpen | 31 | 34 | 41 | 40 | 19 | 30 | 30 | 26 | 26 | 29 | 33 | 35 | 26 |
| Subst Closed | 510 | 667 | 736 | 661 | 511 | 544 | 609 | 595 | 779 | 707 | 679 | 582 | 566 |
| Unsubst Closed | 1,621 | 2,395 | 2,903 | 2,671 | 1,969 | 1,750 | 2,375 | 2,057 | 2,637 | 2,370 | 2,376 | 1,582 | 1,738 |



Outcome V: Number of Children in Placement Services (State Fiscal Year 2016)

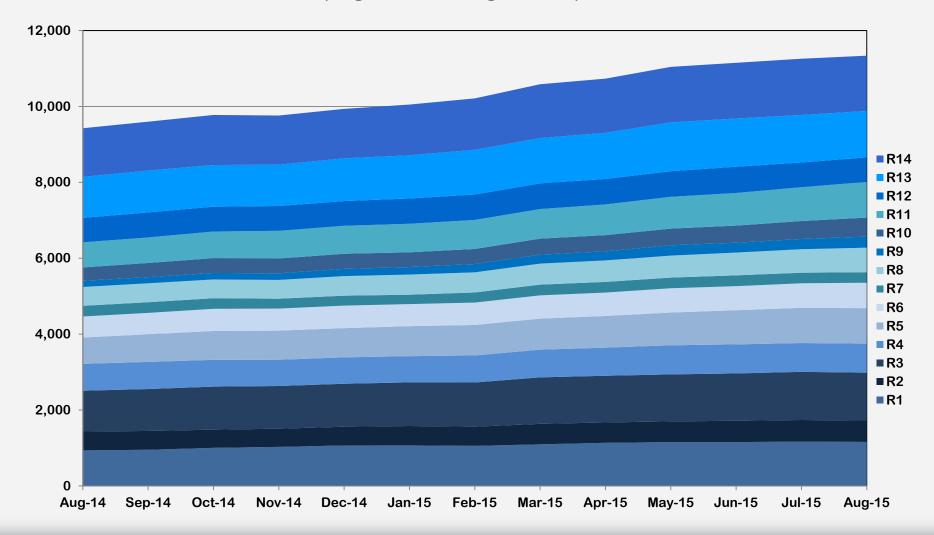






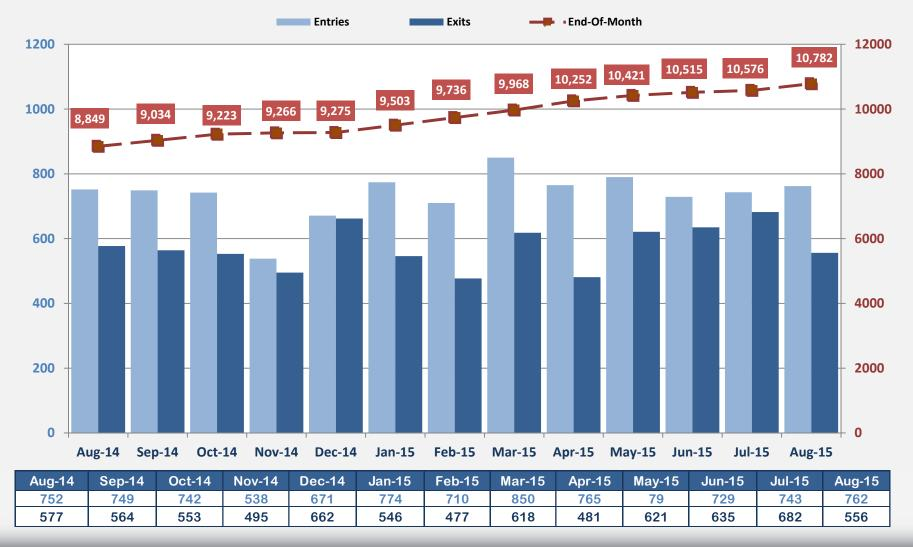


Outcome VI-A: Children in DFCS Custody Under the Age of 18 -(Regional) (August 2014 – August 2015)



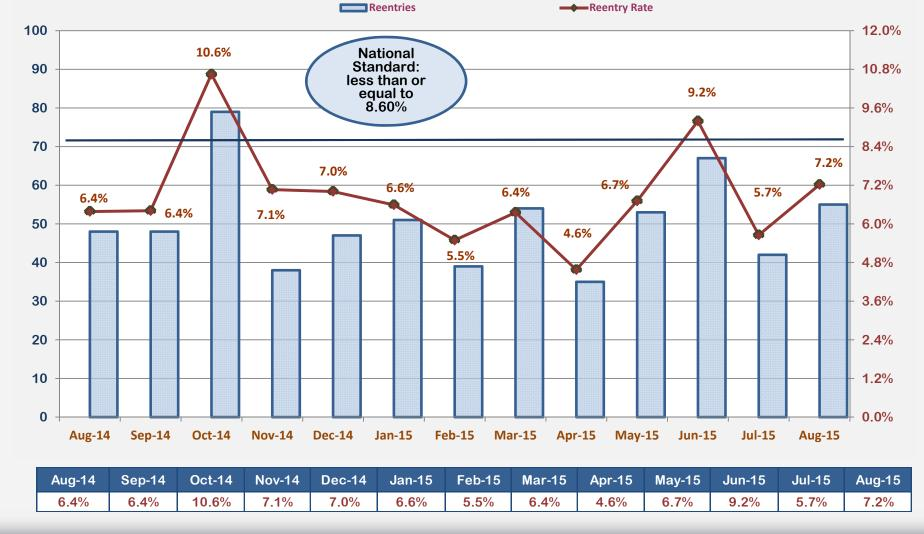


Outcome VI: Comparison of Foster Care Entries and Exits (August 2014 – August 2015)



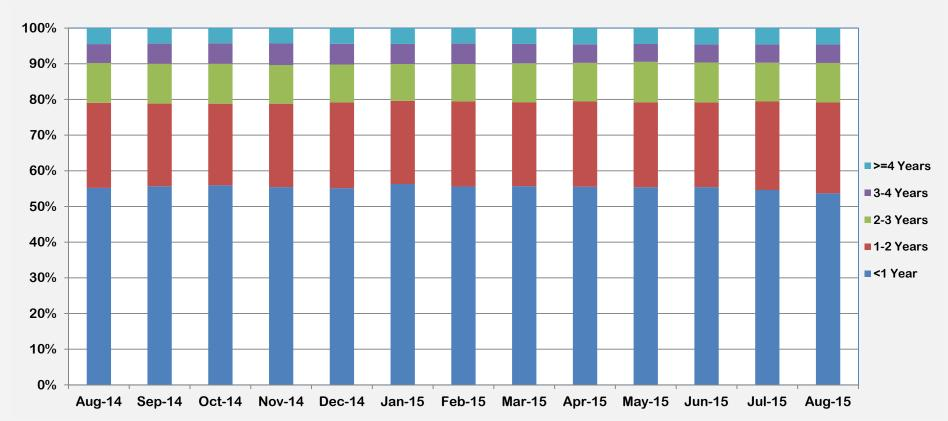


Outcome VII: Foster Care Re-Entry Rate (August 2014 – August 2015)





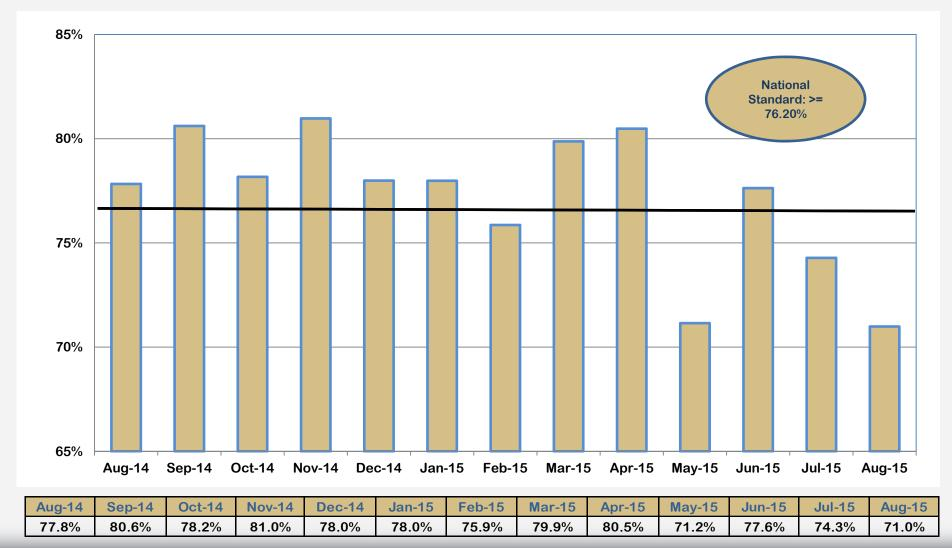
Outcome VIII: Foster Care Length of Stay (August 2014 – August 2015)



| | Aug-14 | Sep-14 | Oct-14 | Nov-14 | Dec-14 | Jan-15 | Feb-15 | Mar-15 | Apr-15 | May-15 | Jun-15 | Jul-15 | Aug-15 |
|--------------|--------|--------|--------|--------|--------|--------|--------|--------|--------|--------|--------|--------|--------|
| <1 Year | 55.2% | 55.7% | 55.9% | 55.4% | 55.1% | 56.3% | 55.6% | 55.7% | 55.5% | 55.4% | 55.4% | 54.6% | 53.7% |
| 1 - <2 Years | 23.9% | 23.2% | 22.9% | 23.4% | 24.0% | 23.3% | 23.9% | 23.5% | 23.9% | 23.8% | 23.8% | 24.8% | 25.5% |
| 2 - <3 Years | 11.1% | 11.6% | 11.2% | 11.4% | 11.0% | 11.1% | 11.2% | 11.2% | 10.8% | 10.6% | 10.3% | 10.5% | 10.9% |
| 3 - <4 Years | 5.3% | 5.6% | 5.7% | 6.0% | 5.8% | 5.6% | 5.7% | 5.4% | 5.2% | 5.0% | 5.0% | 5.1% | 5.2% |
| >=4 Years | 4.5% | 4.4% | 4.3% | 4.3% | 4.4% | 4.4% | 4.3% | 4.4% | 4.6% | 4.5% | 4.6% | 4.6% | 4.6% |

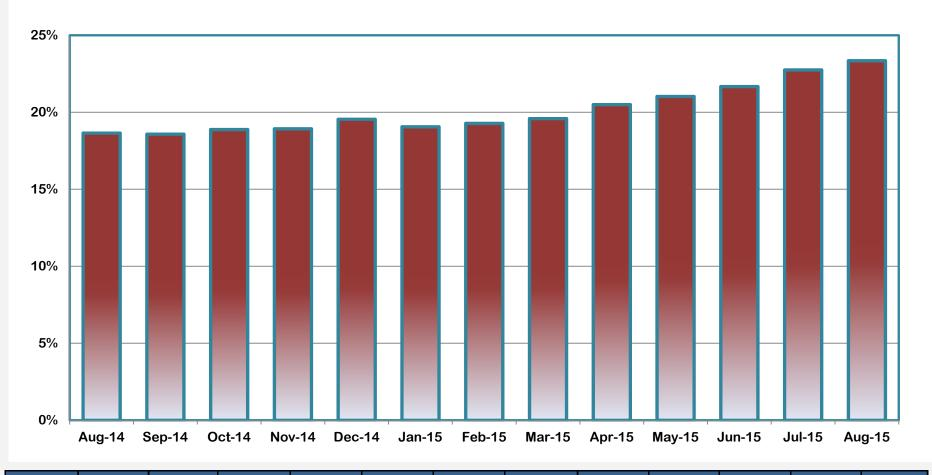


Outcome IX: Length of Time to Reunification (August 2014 – August 2015)





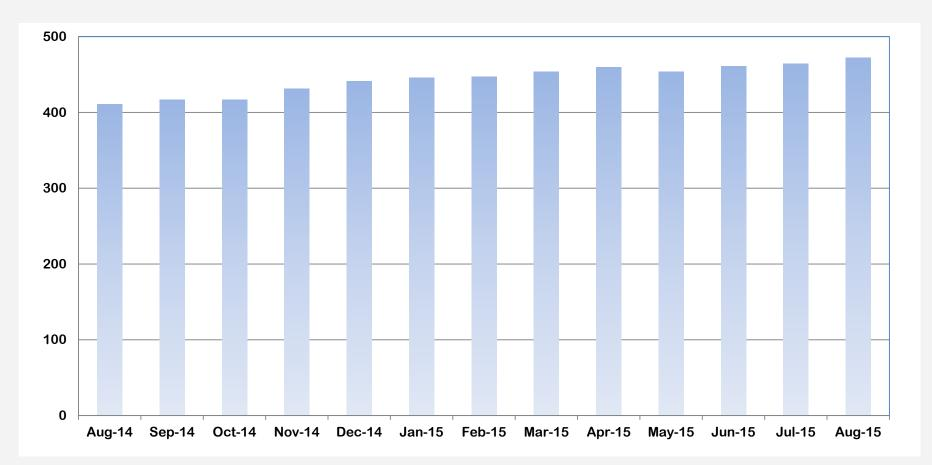
Outcome X: Percent of Children Placed with Relatives (August 2014 – August 2015)



| Aug-14 | Sep-14 | Oct-14 | Nov-14 | Dec-14 | Jan-15 | Feb-15 | Mar-15 | Apr-15 | May-15 | Jun-15 | Jul-15 | Aug-15 |
|--------|--------|--------|--------|--------|--------|--------|--------|--------|--------|--------|--------|--------|
| 18.7% | 18.6% | 18.9% | 18.9% | 19.6% | 19.1% | 19.3% | 19.6% | 20.5% | 21.0% | 21.7% | 22.8% | 23.4% |



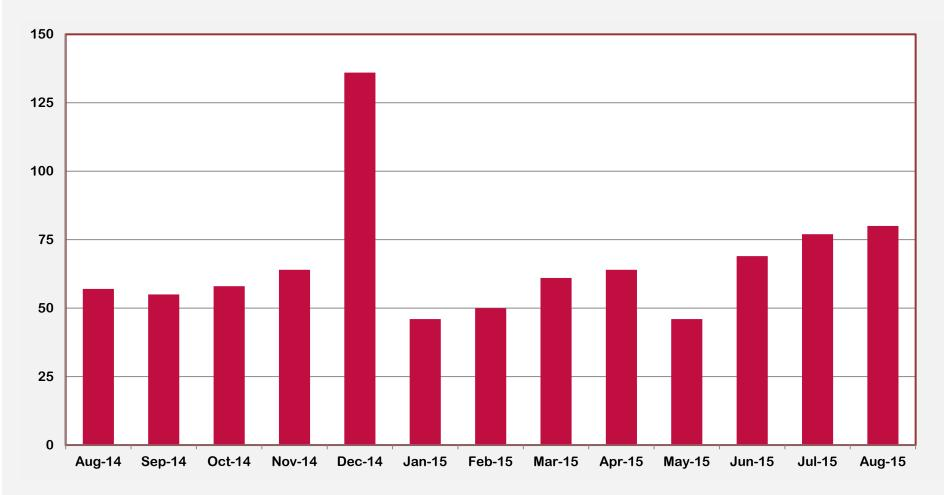
Outcome XI: Extended Youth Services (August 2014 – August 2015)



| Aug-14 | Sep-14 | Oct-14 | Nov-14 | Dec-14 | Jan-15 | Feb-15 | Mar-15 | Apr-15 | May-15 | Jun-15 | Jul-15 | Aug-15 |
|--------|--------|--------|--------|--------|--------|--------|--------|--------|--------|--------|--------|--------|
| 411 | 417 | 417 | 431 | 441 | 446 | 447 | 454 | 460 | 454 | 461 | 464 | 472 |



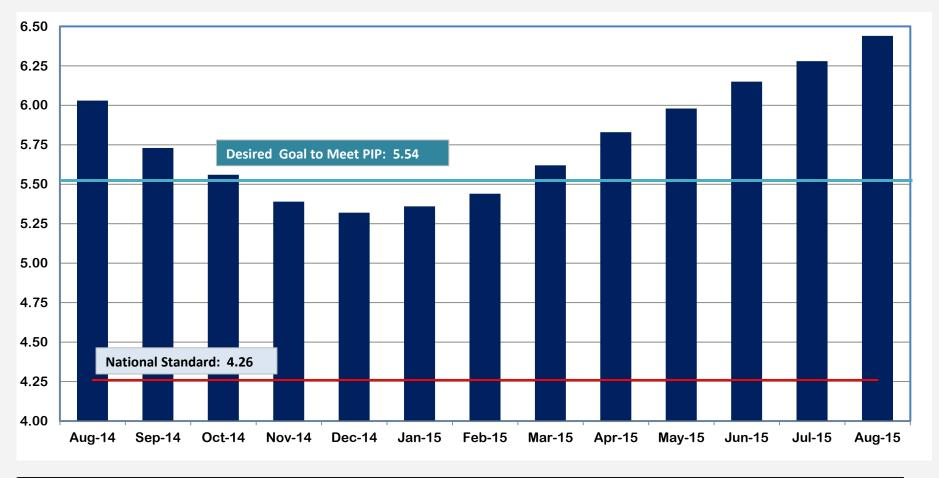
Outcome XII: Number of Finalized Adoptions (August 2014 – August 2015)



| Aug-14 | Sep-14 | Oct-14 | Nov-14 | Dec-14 | Jan-15 | Feb-15 | Mar-15 | Apr-15 | May-15 | Jun-15 | Jul-15 | Aug-15 |
|--------|--------|--------|--------|--------|--------|--------|--------|--------|--------|--------|--------|--------|
| 57 | 55 | 58 | 64 | 136 | 46 | 50 | 61 | 64 | 46 | 69 | 77 | 80 |



Outcome XIII: Placement Stability Performance Coefficient (August 2014 - August 2015)



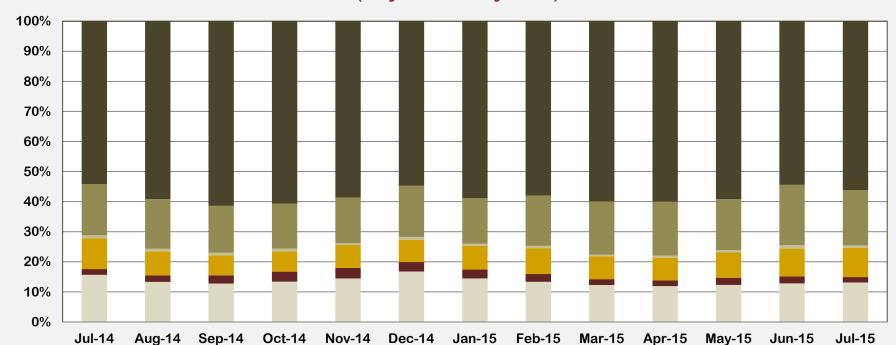
| Aug-14 | Sep-14 | Oct-14 | Nov-14 | Dec-14 | Jan-15 | Feb-15 | Mar-15 | Apr-15 | May-15 | Jun-15 | Jul-15 | Aug-15 |
|--------|--------|--------|--------|--------|--------|--------|--------|--------|--------|--------|--------|--------|
| 6.03 | 5.73 | 5.56 | 5.39 | 5.32 | 5.36 | 5.44 | 5.62 | 5.83 | 5.98 | 6.15 | 6.28 | 6.44 |



Appendices

Appendix A

Outcome IV: Subsequent Case-Type of Investigations by Disposition (July 2014 – July 2015)



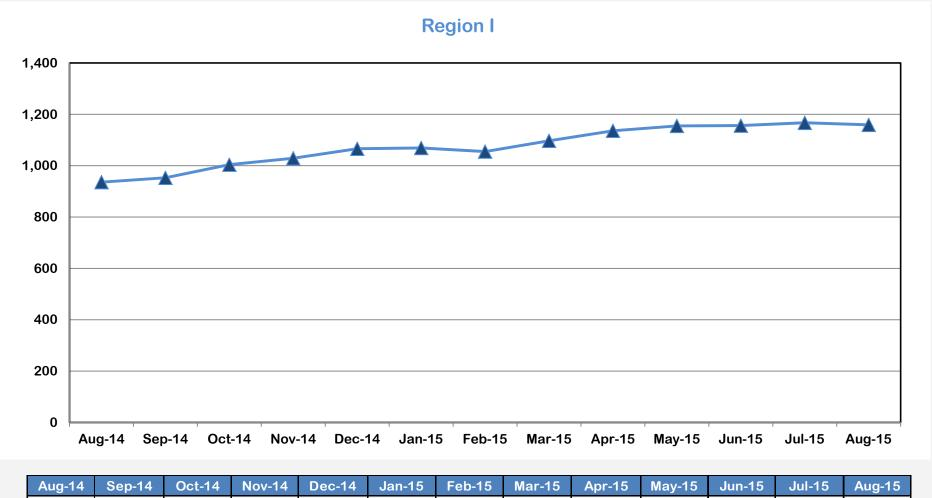
| | Jul-14 | Aug-14 | Sep-14 | Oct-14 | Nov-14 | Dec-14 | Jan-15 | Feb-15 | Mar-15 | Apr-15 | May-15 | Jun-15 | Jul-15 |
|--------------------|--------|--------|--------|--------|--------|--------|--------|--------|--------|--------|--------|--------|--------|
| Fam. Pres SubOpen | 469 | 539 | 604 | 591 | 486 | 537 | 583 | 474 | 541 | 471 | 494 | 373 | 406 |
| FamPres UnsubOpen | 57 | 89 | 129 | 146 | 117 | 100 | 120 | 92 | 85 | 74 | 97 | 67 | 55 |
| FostCare SubOpen | 305 | 323 | 314 | 297 | 258 | 237 | 316 | 306 | 332 | 299 | 336 | 269 | 300 |
| FostCare UnsubOpen | 31 | 34 | 41 | 40 | 19 | 30 | 30 | 26 | 26 | 29 | 33 | 35 | 26 |
| Subst Closed | 510 | 667 | 736 | 661 | 511 | 544 | 609 | 595 | 779 | 707 | 679 | 582 | 566 |
| Unsubst Closed | 1,621 | 2,395 | 2,903 | 2,671 | 1,969 | 1,750 | 2,375 | 2,057 | 2,637 | 2,370 | 2,376 | 1,582 | 1,738 |



APPENDIX B

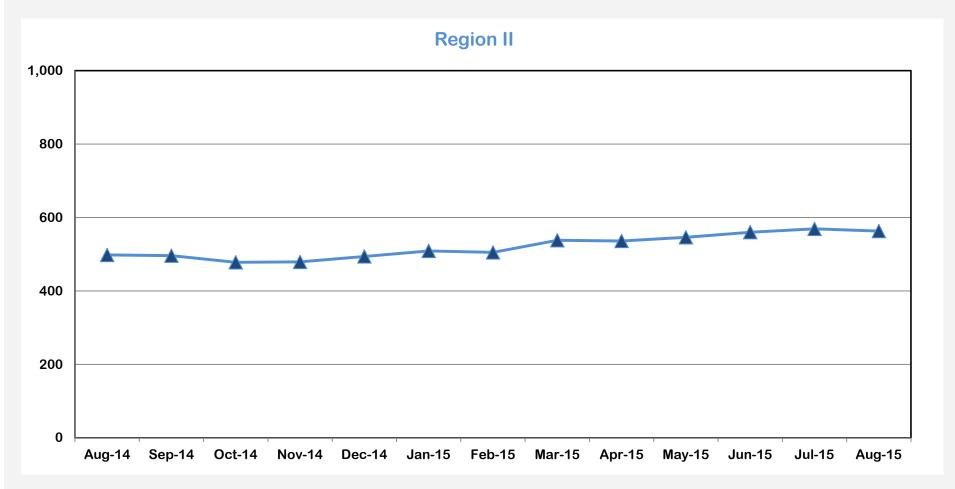
Regional Graphs of Outcome VI

Children in DFCS Custody Under the Age of 18 (August 2014 – August 2015)



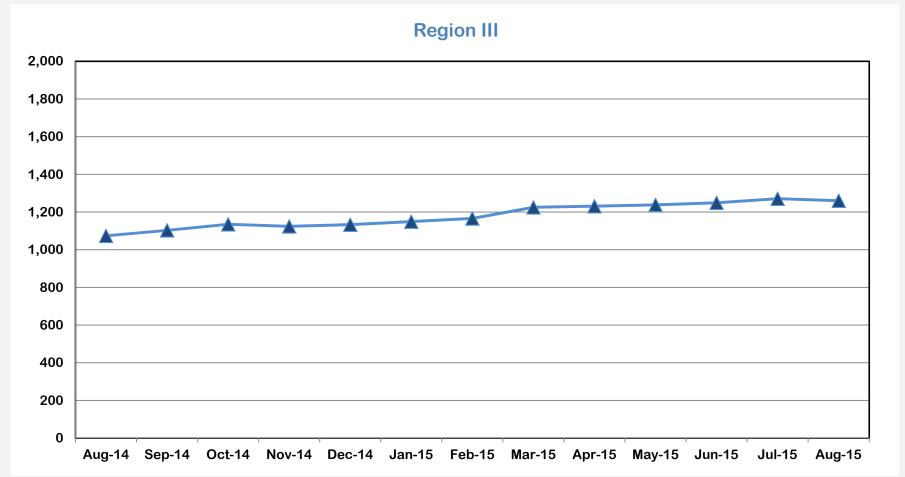
| Aug-14 | Sep-14 | Oct-14 | Nov-14 | Dec-14 | Jan-15 | Feb-15 | Mar-15 | Apr-15 | May-15 | Jun-15 | Jul-15 | Aug-15 |
|--------|--------|--------|--------|--------|--------|--------|--------|--------|--------|--------|--------|--------|
| 936 | 953 | 1,004 | 1,029 | 1,066 | 1,069 | 1,055 | 1,097 | 1,136 | 1,155 | 1,156 | 1,167 | 1,159 |





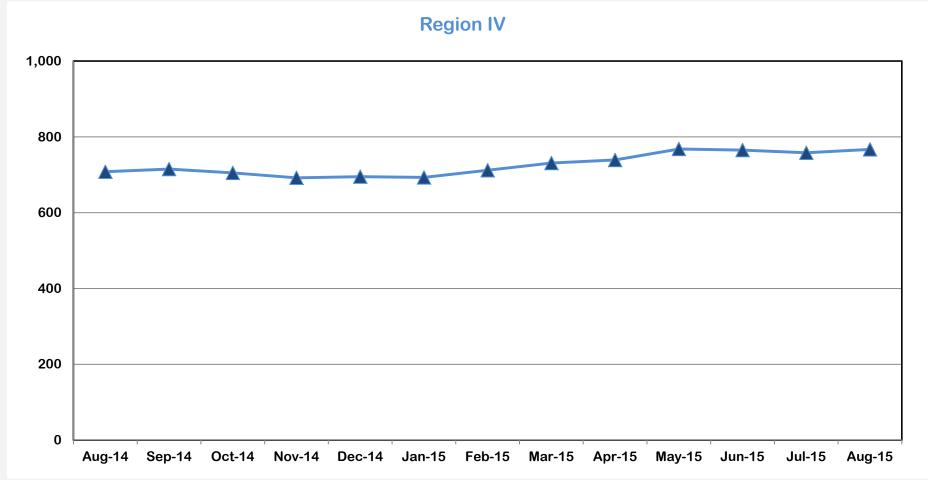
| Aug-14 | Sep-14 | Oct-14 | Nov-14 | Dec-14 | Jan-15 | Feb-15 | Mar-15 | Apr-15 | May-15 | Jun-15 | Jul-15 | Aug-15 |
|--------|--------|--------|--------|--------|--------|--------|--------|--------|--------|--------|--------|--------|
| 498 | 496 | 478 | 479 | 494 | 509 | 505 | 538 | 536 | 546 | 560 | 569 | 563 |





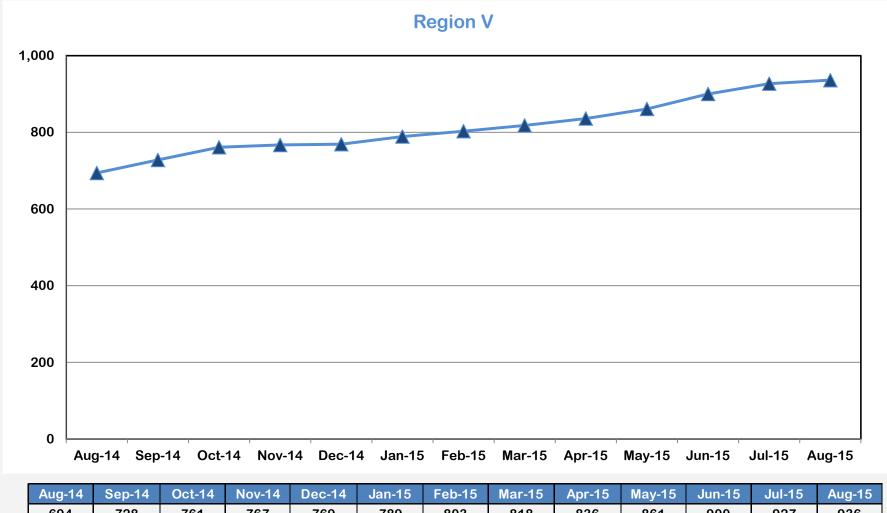
| Aug-14 | Sep-14 | Oct-14 | Nov-14 | Dec-14 | Jan-15 | Feb-15 | Mar-15 | Apr-15 | May-15 | Jun-15 | Jul-15 | Aug-15 |
|--------|--------|--------|--------|--------|--------|--------|--------|--------|--------|--------|--------|--------|
| 1,074 | 1,103 | 1,135 | 1,124 | 1,133 | 1,149 | 1,166 | 1,225 | 1,231 | 1,238 | 1,249 | 1,271 | 1,260 |





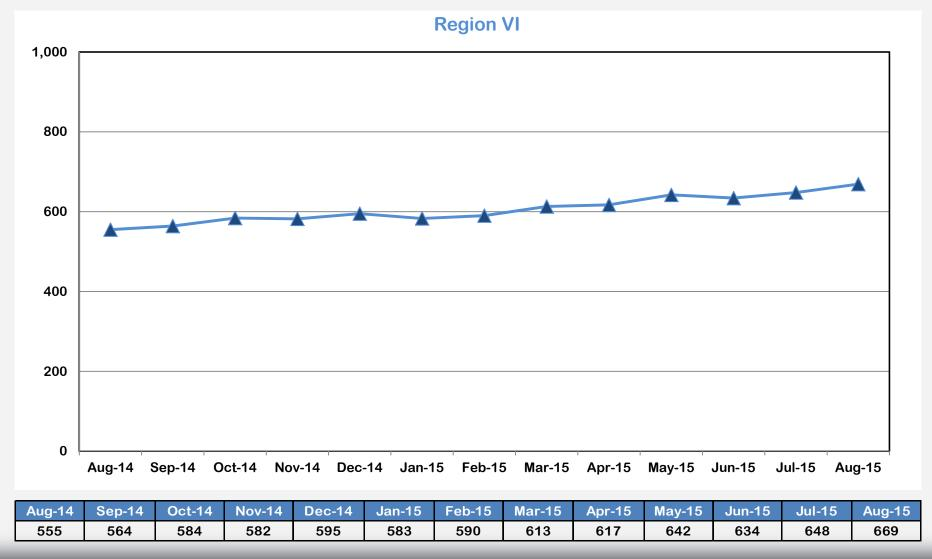
| Aug-14 | Sep-14 | Oct-14 | Nov-14 | Dec-14 | Jan-15 | Feb-15 | Mar-15 | Apr-15 | May-15 | Jun-15 | Jul-15 | Aug-15 |
|--------|--------|--------|--------|--------|--------|--------|--------|--------|--------|--------|--------|--------|
| 708 | 715 | 705 | 692 | 695 | 693 | 712 | 731 | 739 | 768 | 765 | 758 | 767 |



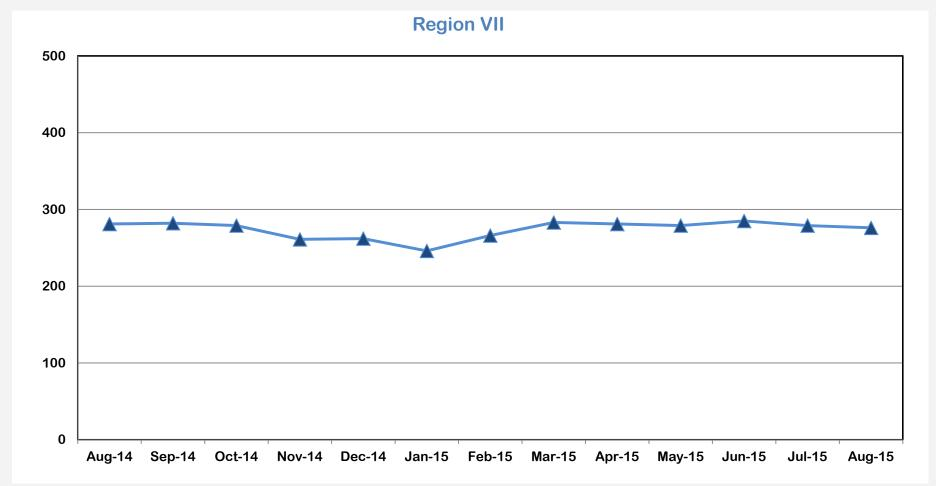






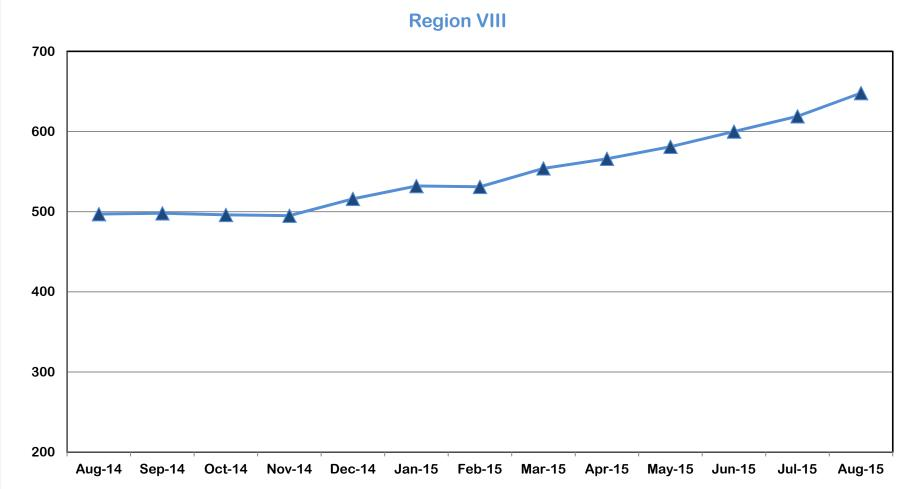






| Aug-14 | Sep-14 | Oct-14 | Nov-14 | Dec-14 | Jan-15 | Feb-15 | Mar-15 | Apr-15 | May-15 | Jun-15 | Jul-15 | Aug-15 |
|--------|--------|--------|--------|--------|--------|--------|--------|--------|--------|--------|--------|--------|
| 281 | 282 | 279 | 261 | 262 | 246 | 266 | 283 | 281 | 279 | 285 | 279 | 276 |

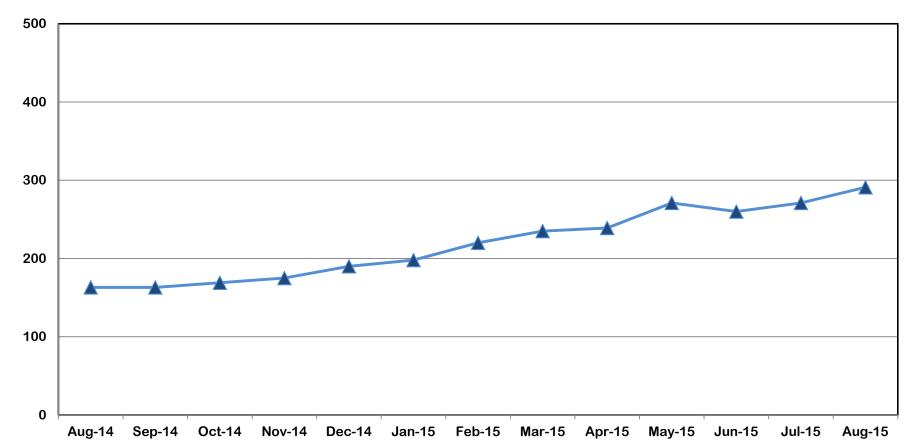




| Aug-14 | Sep-14 | Oct-14 | Nov-14 | Dec-14 | Jan-15 | Feb-15 | Mar-15 | Apr-15 | May-15 | Jun-15 | Jul-15 | Aug-15 |
|--------|--------|--------|--------|--------|--------|--------|--------|--------|--------|--------|--------|--------|
| 497 | 498 | 496 | 495 | 516 | 532 | 531 | 554 | 566 | 581 | 600 | 619 | 648 |

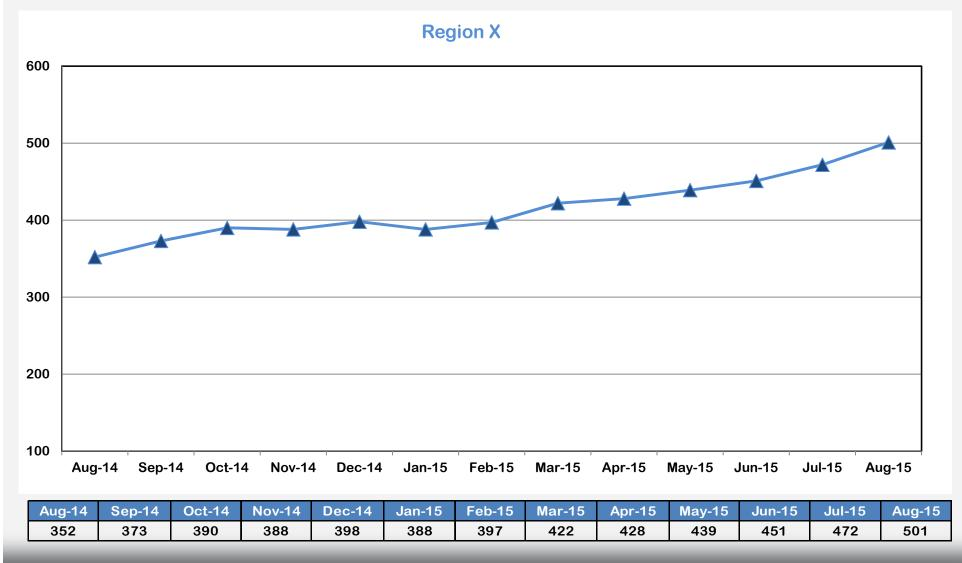




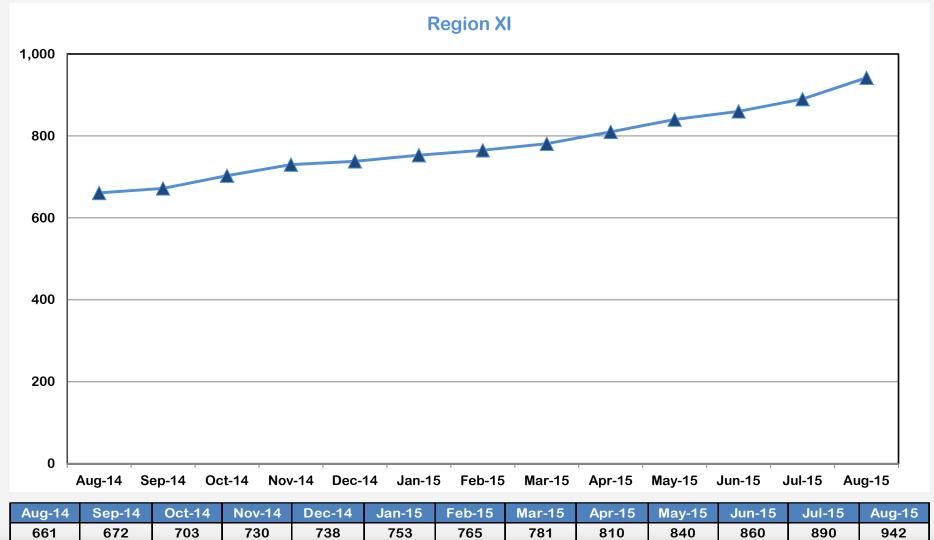


| Aug-14 | Sep-14 | Oct-14 | Nov-14 | Dec-14 | Jan-15 | Feb-15 | Mar-15 | Apr-15 | May-15 | Jun-15 | Jul-15 | Aug-15 |
|--------|--------|--------|--------|--------|--------|--------|--------|--------|--------|--------|--------|--------|
| 163 | 163 | 169 | 175 | 190 | 198 | 220 | 235 | 239 | 271 | 260 | 271 | 291 |

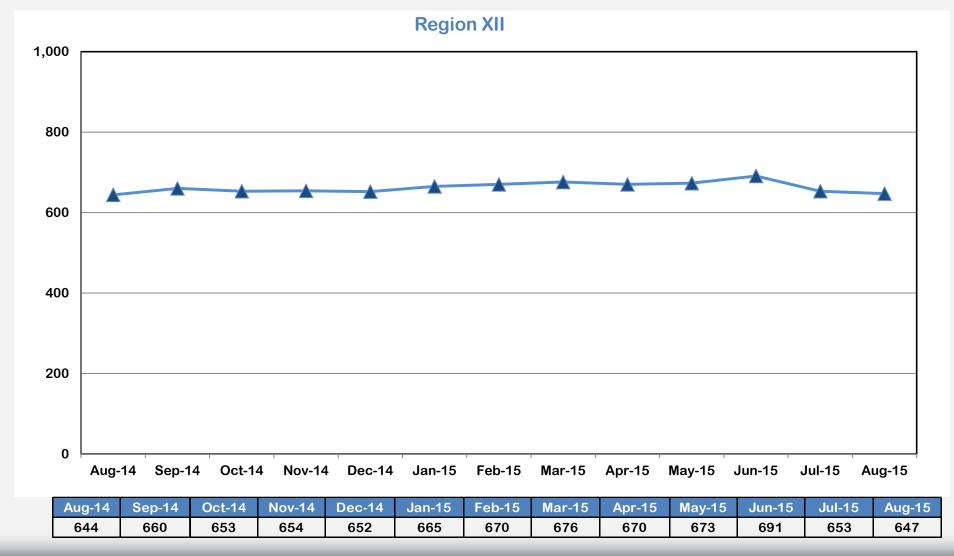




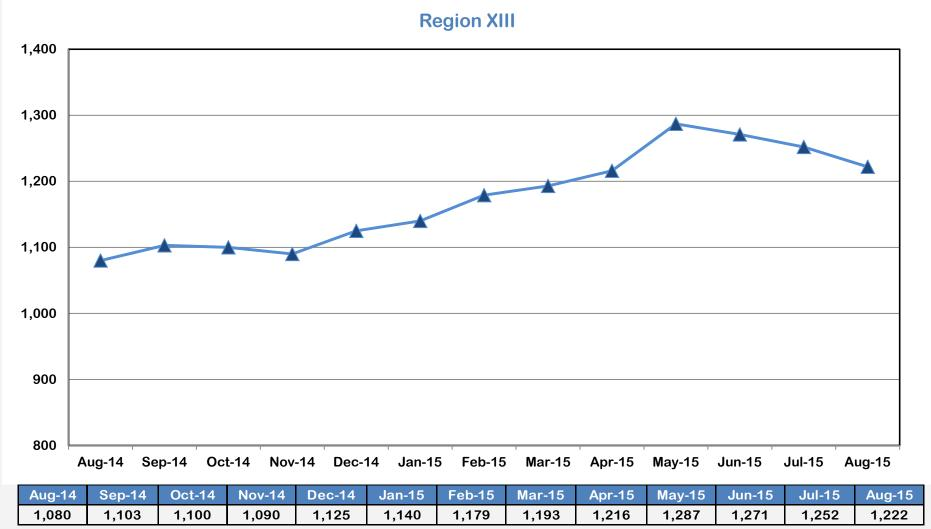




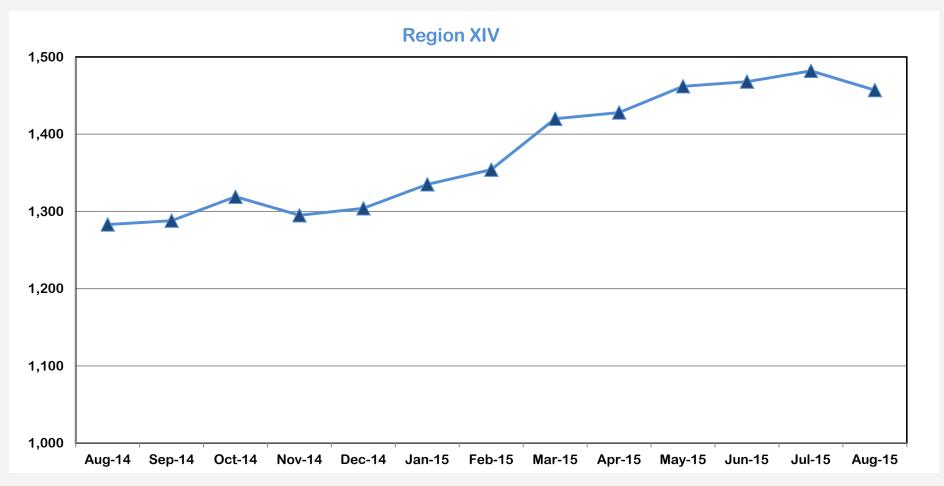












| Aug-14 | Sep-14 | Oct-14 | Nov-14 | Dec-14 | Jan-15 | Feb-15 | Mar-15 | Apr-15 | May-15 | Jun-15 | Jul-15 | Aug-15 |
|--------|--------|--------|--------|--------|--------|--------|--------|--------|--------|--------|--------|--------|
| 1,283 | 1,288 | 1,319 | 1,295 | 1,304 | 1,335 | 1,354 | 1,420 | 1,428 | 1,462 | 1,468 | 1,482 | 1,457 |

